

UNICOM ® System Architect® What's New in Recent Releases





Our Vision

What's New
Product Roadmap
Company
Support
Your Feedback





Our Vision

- What We See
- Our Solutions
- Client Pain Points
- Our Vision
- Themes

What's New

Product Roadmap

Company

Support





Our Vision

- What We See
- Our Solutions
- Client Pain Points
- Our Vision
- Themes

What's New

Product Roadmap

Company

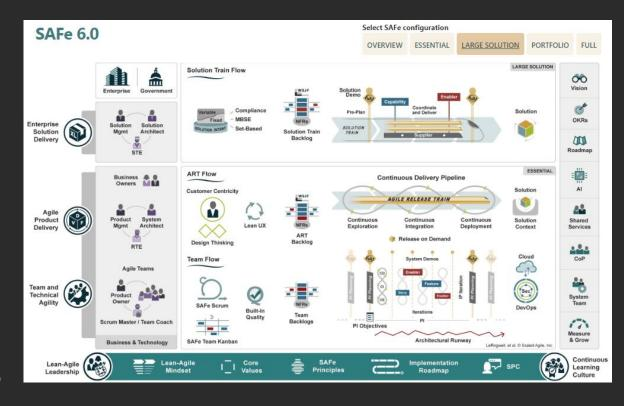
Support





Enterprise Architecture Guiding Digital Transformation

- EA a Strategic Enabler of Digital Transformation
- EA a Strategic Enabler for Establishing a Cloud Operating Model
- EA a Strategic Enabler for Planning and Executing an Agile DevOps Approach to Development
- EA & Portfolio Management are Enablers for Program & Project Portfolio Management Approach to Upgrading Existing Systems or Acquiring New Systems






Enterprise Architecture Guiding Digital Transformation

Customer quote (paraphrased):

- □ 'With disruptive technologies, such as the cloud and digital transformation – the EA team – even at a formerly staid Health Care company – is being put in the **spotlights** (or **headlights?**)
- □ CEO wants to know:
 - How can company react to demand for digital transformation and cloud technologies, and utilize these technologies for advantage
 - What are the solution alternatives, and cost
 - What is impact to current business
 - What is the **risk** to current business
 - How to move to the hybrid cloud what applications to move and when
- □ CEO wants the information **ASAP**








Enterprise Architecture Guiding Digital Transformation

Customer quote (paraphrased):

- "We get asked, on a regular basis -- usually at the last minute -- for artifacts that describe the business.
- □ *The information is:*
 - Served up in Powerpoints and Excel spreadsheets
 - Assembled in a scramble
 - There is no correlation between the artifacts
 - We don't know where the documents came from, who owns them, how reliable the information is, nor what it doesn't show, etc'

Need a delivery mechanism for this information so it is served up in a self-serve manner

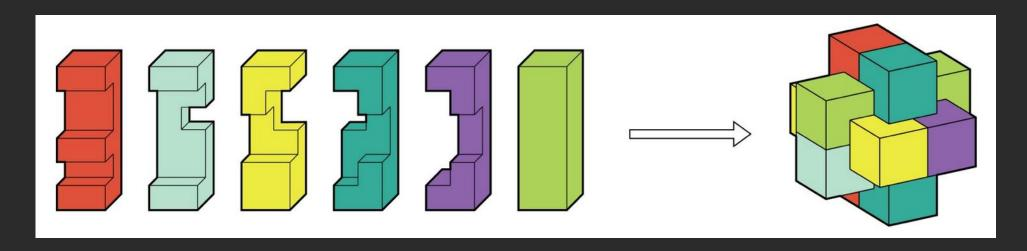


Need to enable 'anyone' to "ask the architecture questions" and understand how trusted the answers are



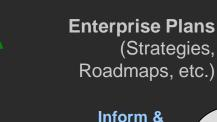
Enterprise Architecture Is ONE Piece of the Puzzle

- EA Is a fundamental part of Strategic Planning
- Business Transformation and Change are key drivers for planning
- The planning of lifecycle incorporates business and IT personnel
- Need a coordinated approach to portfolio management, Enterprise Architecture, change management and business intelligence
- Build a community of users with a vested interest in strategic planning





EA Informs & Inspires Planning Decisions; Harvests & Guides Solution Designs



Inspire

Enterprise

Level Models

Harvest



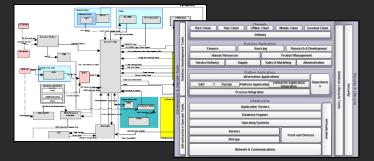
Enterprise Architects speak in the language of TOGAF, ArchiMate, DoDAF







EA Guidance (Building Blocks, Ref. Architectures. Standards etc.)



Guide & **Enable Reuse**



Putting IT All Together."

Solution Architects speak in the language of sysML or UML

Strategic transformation methods

Use industry-standard frameworks, patterns and methods to drive investment decisions

The enterprise architecture repository becomes a single source of the truth, harvesting information from disparate sources of record, with a data centric approach so that all diagram views and matrices represent your corporate information.



Understand the business & import sources of record



Visualize sources of record & correlate



Ask the architecture questions



Make decisions on road forward



Manage roadmaps and projects

Frameworks















Reference architectures





Strategic transformation tooling

Build data-driven views of your organization's enterprise architecture Understand what applications, systems and technologies are deployed in your organization and their value

Strategic architecture
Enterprise Architecture
Business Processes
Solution architectures
Systems design



Focal Point



Decision analysis
Application rationalization
Portfolio management
Product management

Renowned "Customizable Metamodel"

Long-time market leader in EA & DoDAF

Team-based decision analysis

Usage spreads in organization



Our Vision

- What We See
- Our Solutions
- Client Pain Points
- Our Vision
- Themes

What's New

Product Roadmap

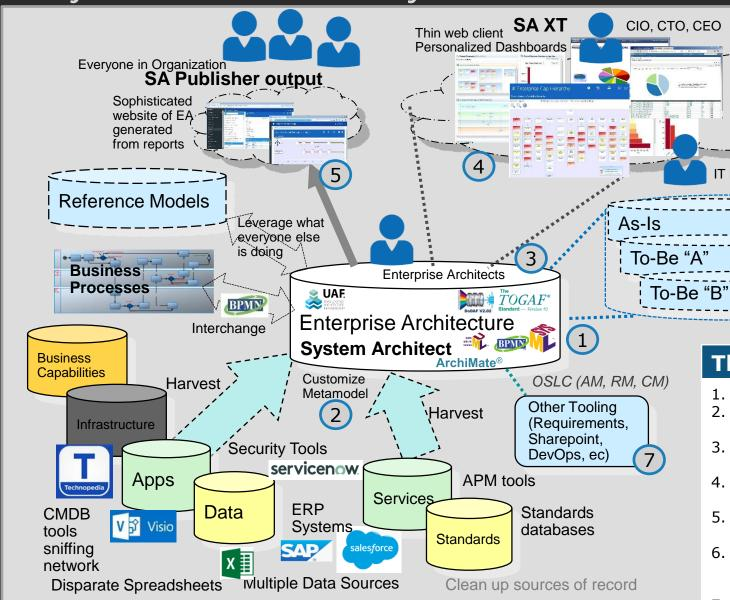
Company

Support





The System Architect Story – "Ask the Architecture Questions"



The System Architect Story

6

Enterprise

Architects

Workspaces

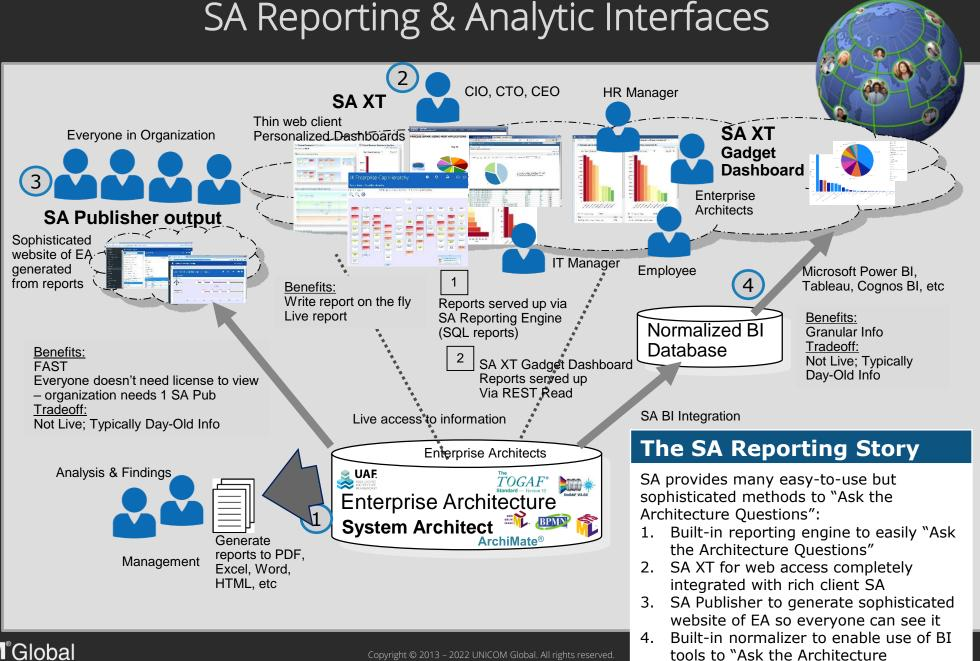
HR Manager

Employee

1. Repository-based EA

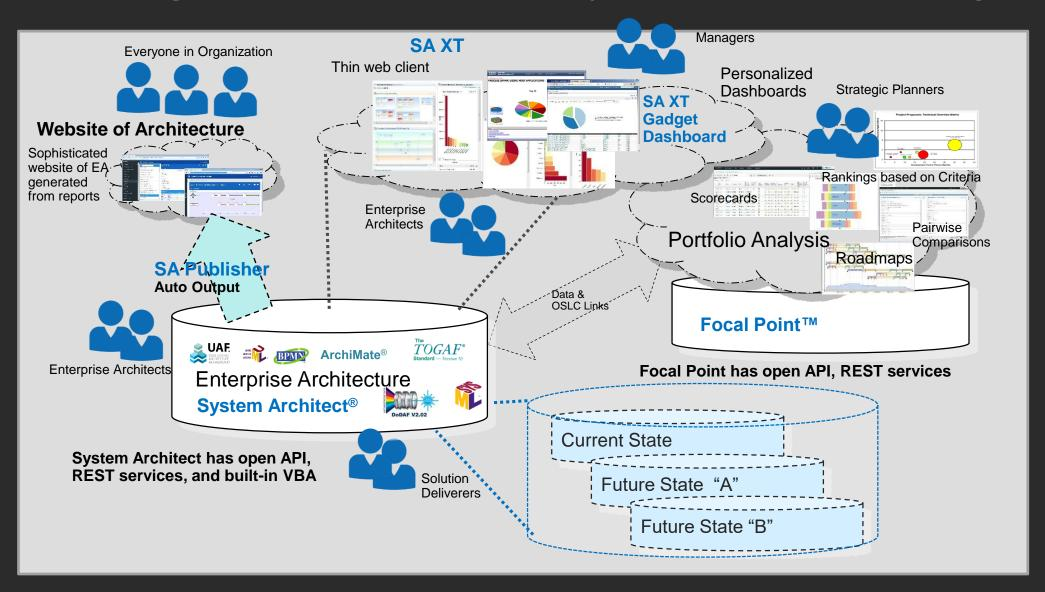
IT Manager

- 2. Highly & easily customizable metamodel to capture all sources of record
- 3. Built-in reporting engine to easily "Ask the Architecture Questions"
- 4. SA XT for web access completely integrated with rich client SA
- 5. SA Publisher to generate sophisticated website of EA so everyone can see it
- 5. Workspaces to baseline EA & build multiple future-state versions, to compare, merge, & report on
- 7. OSLC integrations so EA is not in 'ivory tower'



Questions"

EA Integrated with Portfolio Analysis for Decision Making





SA = 4-Star Rating by Gartner-Verified Customers

- System Architect is averaging a high,
 4.3-star rating (out of 5 stars) in
 Gartner Peer Reviews."
- Gartner Peer Reviews are independent customer reviews <u>verified by Gartner</u>
- Snippets from these customer reviews are provided on the next four slides – you may read them all here:
- https://www.gartner.com/reviews/m arket/enterprise-architecturetools/vendor/unicomsystems/product/unicom-systemarchitect











- "It is the **best architecture tool**, it has broad support, it has all the DoDAF 2, UPDM and BPMN 2.0 notations. It is excellent closing gaps, customizable. It has great advantages and is ideal for work. It's excellent." https://www.gartner.com/reviews/review/view/678190
- "System Architect remains one of the most extensible architecture tools we have encountered with wide support of standard frameworks and notations such as DoDAF 2, TOGAF, UPDM and BPMN 2.0. The flexibility to "bridge the gap" between internal and external architecture implementations through a customizable and extensible meta model and user defined properties is a huge bonus. The fact that Unicom has maintained OSLC integration with 3rd party products such as IBM DOORS Next Generation and the Collaborative Lifecycle Management suite and regularly involves its user group in shaping the product road map is also a big plus." https://www.gartner.com/reviews/review/view/479600
- "The best feature in System Architect is its flexibility; practically, everything is customizable." https://www.gartner.com/reviews/review/view/973710







- "It's a large scale architecting tool that meets the needs of a rapidly changing environment. They are quick to fix / patch when government standards change." https://www.gartner.com/reviews/review/view/973710
- One of the premier strengths of the tool is the total customization possible. In fact, one could create their own Framework, Diagrams, and underlying metamodel. An easy-to-learn scripting-like language enables users to extend standard Frameworks (e.g., DoDAF) to accommodate unique elements of their project being architected. Microsoft VBA is also provided which opens the tool wide open.." https://www.gartner.com/reviews/review/view/985600
- "One of the strongest aspects is their customer support. They have experts who have been with them since the original Popkin years and really know their stuff. Another strength is their follow up to all support questions. They really follow up and make sure your support question was answered. They also listen to their customer base and steer the product in the direction their base wants it to go." https://www.gartner.com/reviews/review/view/985600
- "They have excellent training material and do an great job of training users. Their trainers are most knowledgeable and are the best."
 https://www.gartner.com/reviews/review/view/985600







- "In my estimation it is the most powerful and flexible architecture tool available on the market today with a long history of customer involvement and responsive support."

 https://www.gartner.com/reviews/review/view/479600
- "I was new to the EA environment, but I was able to pick up the SA tool and work with it immediately. I went to an instructor led training which was excellent. The tier 2 tech support group are very knowledgeable and friendly." https://www.gartner.com/reviews/review/view/468020
- "I've used 5 other tools and none of them had the capabilities of System Architect. That being said, it's a tool for architects who create methodology based architecture. The analysis features in the tool are powerful and make the architecture actionable for decision making. Customizing the meta model is straightforward and not time consuming." https://www.gartner.com/reviews/review/view/468152
- "The product has helped us streamline our information models which has paid for itself many times over. Also, we are able to adapt more quickly to changes now due to System Architect tool use." https://www.gartner.com/reviews/review/view/468632







- "The tool came on a rollercoaster journey with us. The tool strength is its api and extensibility. I have used a pile of others and admire their methodology but none can beat SAs extensibility." https://www.gartner.com/reviews/review/view/20968
- "Product is robust and powerful with extensive reporting capabilities. The ability to customize the tool with userprops provides a tailored product for the end users. Vendor communication is very prompt and trouble tickets are analyzed and resolved quickly." https://www.gartner.com/reviews/review/view/160529
- "System Architect is a fantastic tool for Enterprise architecture and Structured Analysis. My only wish is that it also had support for newer versions of UML, as well as support for SysML, which is important for MBSE." https://www.gartner.com/reviews/review/view/968489
- "Ease of use for modelers, and reviewers to be able to understand the diagrams. SQL backend.." https://www.gartner.com/reviews/review/view/968489



Our Vision

- What We See
- Our Solutions
- Client Pain Points
- Our Vision
- Themes

What's New

Product Roadmap

Company

Support





Client Pain Points & Needed Value for EA in General

1. Ease of Use and Time to Value

The broader set of stakeholders requires improved usability, graphics, and easily-tailorable reports – both self-served and pre-configured – to be able to analyze the enterprise architecture. The tool must be readily available and provide good performance.

2. Easily Harvest Enterprise Information

The Enterprise Architect needs to be able to harvest information quickly and easily in an automated fashion from disparate sources of record. The tool must be malleable to take in all kinds of information.

3. Manage and Maintain the Enterprise Architecture

Enterprise Architecture teams need to be able to manage repositories of information – easily managing, via merge or federation, work done in separate repositories by separate teams. The Architects need to be able to manage and understand tradeoffs for as-is and multiple to-be scenarios. Teamwork needs to include review and approvals, and version control of the architecture.

4. "Ask the Architecture Questions"

EA accessed by everyone in the organization -- from C-level (CIO, CTO, COO, CEO) thru managers to employees. Ability to 'ask the architecture questions' without needing to know underlying metamodel (TOGAF, ArchiMate, etc)



Our Vision

- What We See
- Our Solutions
- Client Pain Points
- Our Vision
- Themes

What's New

Product Roadmap

Company

Support





Our Vision: EA Must Be Integral

- 1. EA must be *Integral* to organizations the defacto source of truth to ask questions & strategically plan the future
 - a. Easily, automatically harvest info from Sources of Record
 - b. Easily use latest standard to model the architecture (pick people's brains; model what can't be seen or future state)
 - c. Natural flow between EA (in TOGAF, ArchiMate, DoDAF, etc) & Solution Design (in sysML, UML, BPMN, Data Modeling)



2. Ability to *Ask the Architecture Questions*

- EA accessed by everyone up to C-level (CIO, CTO, COO, CEO)
 - Personalized web views
- b. Ability to 'ask the architecture questions' without needing to know underlying metamodel (TOGAF, ArchiMate, etc)
- 3. Ability to Understand How Good the Answers Are



Our Goals: Enable an Integral EA

- 1. EA repository must be a **trusted**, **single source of truth** for entire organization (business and IT)
 - **a. Automatic sourcing** of info from external sources of record
 - b. Ability to customize metamodel to capture that info
 - c. Ability for every worker to input information to the EA (governed)
 - d. Ability to use industry-standard Frameworks & Methods to capture information
 - e. Ability to easily ask the architecture questions and get answers in various visuals
 - f. Ability to understand health of architecture how old info is, what it's missing, who did the work, if information changed, who changed it, when, & why
 - 2. Enable **planed evolution** of current EA to target EA through roadmaps & impact analysis
 - 3. Deliver most powerful, easy to use, EA toolset, with great graphics and performance





Our Vision

- What We See
- Our Solutions
- Client Pain Points
- Our Vision
- Themes

What's New oduct Roadmap Company Support Your Feedback





Our Objectives: Recipe for an Integral EA

To support this vision, UNICOM System Architect is focused on evolving on the following primary themes:

- 1. Web Access and Self-Serve Reports and Analytics in Dashboards of the Architecture
- 2. User Interface, graphics, and drawing
- 3. Performance
- 4. Repository Management
- 5. Harvesting of Information from Disparate Sources
- Support for latest Frameworks and Easy, Extensive Customizable Metamodel Capabilities
- 7. Reporting and Dashboards
- 8. Communication of Architecture to Wide Audience
- Integrations to Portfolio Management, Solution Design, Requirements, Change Management, and other tooling



Our Vision

What's New

Product Roadmap

Company

Support





Delivery schedules

	October 2020	January 2021	April 2021	October 2021	January 2022
System Architect	V 11.4.8 Frameworks: - sysML 1.6 – 1st release - UML 2.5 – 1st release Usability & Graphics - Drawing enhancements - Latest Cisco Images Integrations - OSLC – DOORS NG to SA - OSLC support for HTTPS Reporting & Dashboards - SA BI Integration rename Customer RFE's	V 11.4.8.1 Frameworks: - sysML 1.6 - 2 nd release - UML 2.5 - 2 nd release Usability & Graphics - Drawing enhancements Reporting - Reporting enhancement Integrations - REST API Enhancements Customer RFE's	V 11.4.8.2 Frameworks: - Draw complex 3-pt relationship lines with one action for sysML & UML - sysML 1.6 – 3 ^{rdd} release - UML 2.5 – 3 ^{rdd} release - ArchiMate 3.1 - UAF w DoDAF 2 prefixes Integrations - OSLC Configuration Mgt Harvest Info - Visio Importer Enhancements Customer RFE's	V 11.4.9 Roadmap Marker Diagram OSLC Global Configuration support – phase 2 Auto-Import of CSV SA Rich Client Usability Enhancements Diagram Preview zoomable Diagrams open to floating windows Explorer Diag Enhancements Matrix Designer Enhancements Link to What's New	V 11.4.9.1 - Roadmap Marker Diagram property enhancements - SysML & UML 2.5 enhancements - Parametric, State, Requirements, Use Case diagrams - Usability Enhancements - Easily add custom graphics & override defaults - BPMN drawing enhanced - Customer RFE's
SA XT	Web Dashboards: - Personalized, self-serve Dashboards Usability & Graphics - UI Refresh - Diagramming Enhancements	Web Dashboards: - Diagram Widgets for Personalized Dashboards - Reporting GUI (Query Builder) Enhancements	Web Diagramming Diagramming Enhancements Web Dashboards: Reporting GUI (Query Builder) Enhancement: ability to load saved reports into the GUI	 Guest User Account SA XT Drawing performance Improvements Usability Enhancements Customer RFE's 	- Support for stereotype-o
SA Publisher	Accessibility of EA: - SA Publisher output no longer dependent on Web Server	No major changes	No major changes	No major changes	No major changes



	May 2022	September 2022	January 2023	April 2023	Sept 2023		
System Architect	V 11.4.9.2 - sysML 1.6 & UML 2.5 line drawing enhancements Usability & Graphics - "Mona Lisa" button autopositions symbol name - Transform custom symbol to definition type - More Integrations - OSLC Global Config – Phase 3 Architecture - Multiple parents for data centric hierarchy diagrams Customer RFE's	V 11.4.10 Frameworks - TOGAF 10 Usability: - Drag-&-drop pix onto diagram - Graphic override in Definition - File Manager dialog: stretchable; view SVGs Integrations: - Enhanced Visio Mapper handling data centricity Partner Solutions: - Ability to encrypt solutionprops	V 11.4.10.1 - UAF 1.2 - Auto-Import CSV from multiple folders, with renames - Enhancements to "Help Me Pick a Line" Wizard – Magic Line - More enhancements to theme of using custom graphics - Customer RFE's and CR's	V 11.4.10.2 Frameworks - Value Stream diagram - TOGAF 10 enhancements - Ports in DoDAF 2, UAF, NAF Usability: - New Color Picker Technology - Many Diagramming Enhancements Metamodel: - Customizable Metamodel Enhancements Integrations: - SA BI & REST enhancements	V 11.4.11 Frameworks - Customer Journey Maps - Gen Modeling enhancements Integrations: - Pseudo Names for Ref Docs - CSV Import – Renames Metamodel: - Metamodel Digram: symbols on diagrams Analytics: - Analytic Icon Set Performance: - Diagram Open		
SA XT	Web Dashboards: - Improved performance of Personalized Dashboards	Dashboards: - New gadgets: bubble chart, tree map, Gannt chart - Update D3 charts V3 to V7 Framework support: - Creation of picture symbols - Create unnamed items & Associations as single line (for sysML & UML 2.5)	Continued Enhancements in: - SAXT Global Dashboard - SAXT out-of-box header drop-down improvements - Customer RFE's & CR's	User Experience: - Modal dialogs - Mouse scroll in diagram Intelligent Import: - BETA of new Image Recognition Importer	User Experience: - Drawing Hierarchy diagrams - Quicker Explorer gadget - Mouse scroll in diagram Reporting: - Support for References - Support for 'from-a-Date Variable - Results on same page		
SA Publisher	Usability: - New tabbed-output stylesheet - Lists.xsl improved	No major changes	No major changes	No major changes	Location change of files due to security update		



Our Vision

What's New

- □ SA 11.4.11
- □ SA 11.4.10.2
- □ SA 11.4.10.1
- □ SA 11.4.10
- □ SA 11.4.9.2
- □ SA 11.4.9.1
- □ SA 11.4.9

Product Roadmap

Company

Support





Our Vision What's New

- □ SA 11.4.11
- □ SA 11.4.10.2
- □ SA 11.4.10.1
- □ SA 11.4.10
- □ SA 11.4.9.2
- □ SA 11.4.9.1
- □ SA 11.4.9

Product Roadmap

Company

Support






System Architect 2024 – Version 11.4.11

Themed Enhancements

- Customer Journey Maps & Ideas Capture
- Modeling Enhancements All Frameworks
- Pseudo Names for Reference Documents
- Metamodel Diagram: Symbols > Diagrams
- □ CSV Import Renames
- Performance of Diagram Open
- Analytics Analytic Icon Set
- More Intelligent Deletion of Box-in-Box
- SA XT Enhancements

Full list of new features: https://www.teamblue.unicomsi.com/unicom-system-architect-11-4-10-11-web.html

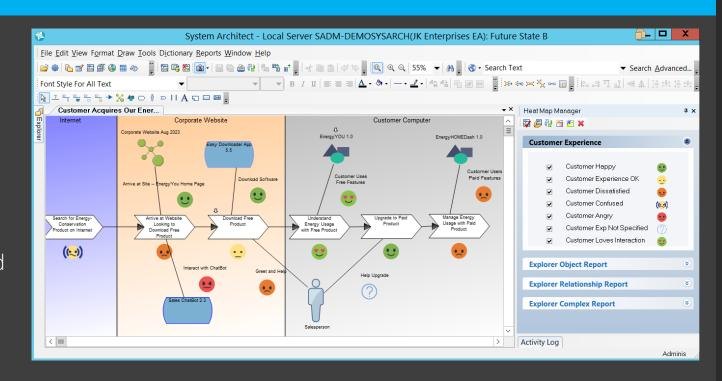




SAFe & TOGAF 10 Enhancements

Headlines

- Customer Journey Map
 - A visual representation of a customer's end-to-end journey with your organization, product, or service,
 - Being widely used to understand and brainstorm ideas for improvements and digital transformation with Lean thinking and Scaled Agile Framework (SAFe)



System Architect 2024 (Version 11.4.11)



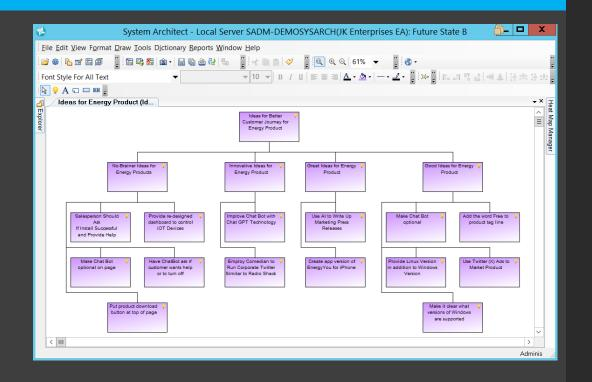


SAFe & TOGAF 10 Enhancements

Headlines

Frameworks - TOGAF 10 & SAFe

- Idea Hierarchy
 - Enables you to categorize ideas for improvement to the organization
 - Customer Journey Maps and the Idea Hierarchy diagram are interrelated with the Value Stream diagram type introduced with SAs prior version, 11.4.10.2



System Architect 2024 (Version 11.4.11)



TOGAF 10 Enhancements

Headlines

Frameworks - TOGAF 10

- Project Context diagram
 - Enables you to model the hierarchy of Projects in an organization, the timeline of which can be specified in the Roadmap Marker diagram

MATCALS Program MATCALS 2024 Project Work Package 2 Work Package 1

System Architect 2024 (Version 11.4.11)



Enhancements for DoDAF 2, UAF, TOGAF, NAF & All

Headlines

Frameworks – Enhanced Modeling

- Drawing of implicit and explicit lines between instances is now supported in both System Architect and SA XT.
- Improved presentation of an instance reference property to include the name of the Instance Of reference in a ListOf box.
- You can now edit references in instances in System Architect XT.
- The number of displayable properties on a symbol has been increased to 69.
- UML 2.5 diagrams now show more line connection possibilities in the *Help Me Pick A Line Type* dialog in both System Architect and SA XT



Usability Enhancements for Modeling

Headlines

Usability

- On representationally consistent diagrams supporting box-in-box behavior, removal of a node by using a Delete action and then choosing Remove will no longer clear the parent reference
- You may now right-mouse click on Diagram in Explorer tree an select "Save as" operation, without having to open the diagram
- Previously, when you added a new symbol on a diagram and clicked on Choices, the filter would be set to the Name specified plus an asterisk "*". Now, the filter will be cleared and the full list of all available definitions will be presented



Enhancements for TOGAF 10 & All Frameworks

Headlines

Frameworks

- TOGAF 10
 - TOGAF Extensions have been removed
- Method Customization Advanced:
 - Enhancements have been made to the Advanced section of the Customize Method Support dialog: diagrams are shown only if the supporting property set is active:

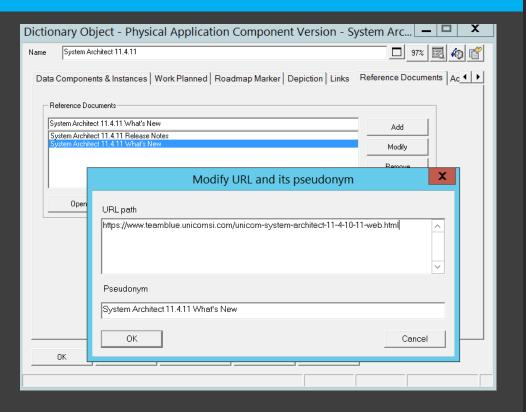


Usability Enhancement for Integrations

Headlines

Usability

 Ability to have a Pseudo Name for an item in the List of Reference Documents





Enhancement for "Show Me the Metamodel"

Headlines Draw Tools Dictionary Reports Window Help Metamodel Select Mode Help Me Pick a Line Type... Create Meta Model Show Me the Metamodel A Text... System Architect ■ Note ☐ Rectangle You can now use Meta Model Selection Doc Block Add symbols for the selected definition This tree shows additional types found by the metamodel search Picture Metamodel Diagram to Tick those you wish to include the re ■ Symbol Explicit Definition: Data Flow (ToGAF) find what Diagrams a es Logical Application Components <-- Realizes Logical Application Components (9.1) □ Application Component hy Physical Application Components C. Realized by Physical Application Components (9.1 comprises: Comprises <-- LogComprise RM Item is part of: Is Part Of - LogPartOf No Definition can be drawn on comprises: Comprises <-- PhysComprise is part of: Is Part Of <- PhysPartOf uses: Application Interface uses: Sub Category used by: In Category

System Architect Choose the action to be perform

Add containing diagrams

Meta Model Selection

This tree shows additional types found by the metamodel search. ick those you wish to include the relations of

Application and User Location Application Architecture

Application Communication

Application Migration Cross-domain Relationships □ Data Dissemination

□ Data Migration

 □ Environments and Location: ✓ Network Infrastructure

 □ Platform Decomposition ▼ Software Distribution Solution Concept

Select All

RM Item Symbol

defines

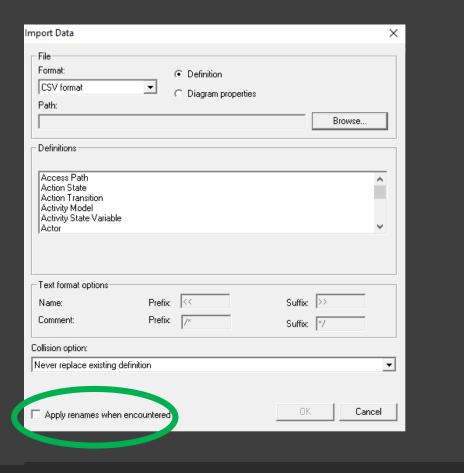


Enhancement for Intelligent Import

Headlines

Import

• Renames via CSV import





Performance Enhancements

Headlines

Performance

- Performance
 - The time to prepare the Draw menu for diagrams has been reduced, with information being cached when a diagram of a particular type and mode of operation has been opened. SA now stores each diagram toolbar's band in memory
 - Speed up Explorer



System Architect 2024 (Version 11.4.11)

"My most complex diagram type (Graph) loads in 4-7 seconds after first one is loaded. Great performance enhancement. Thank you." – Customer quote, 10/12/2023

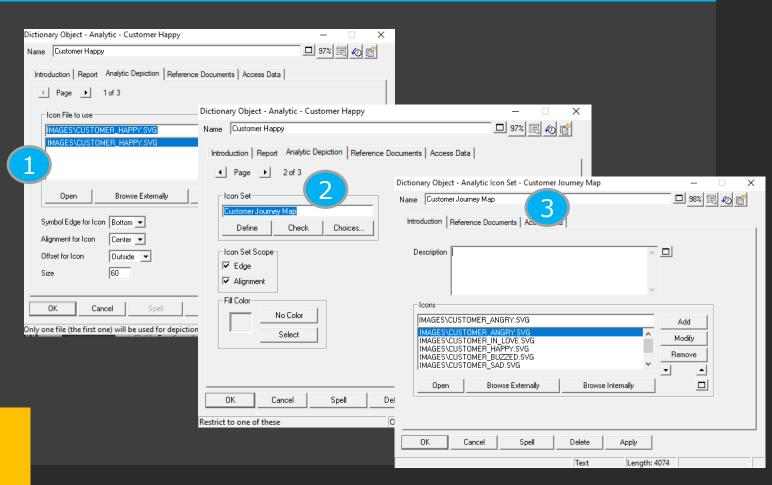


Analytics Enhancements

Headlines

Analtyics

 Analytics have been improved so that there is knowledge of icons that should replace others, via the new Analytic Icon Set definition and Icon Set Scope - Edge and/or Alignment, properties of an analytic

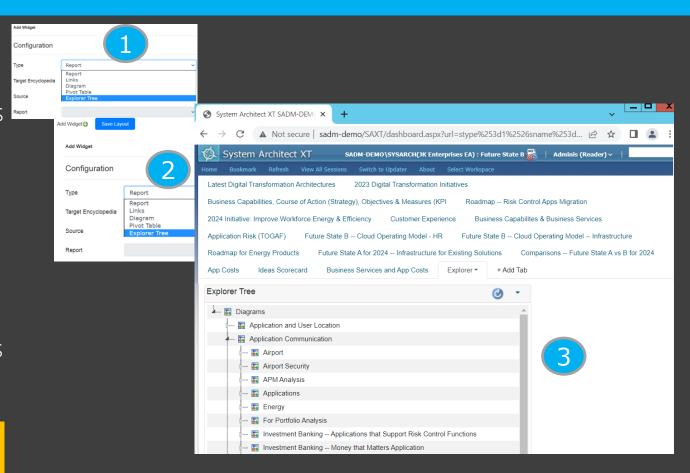




Headlines

SA XT

- New quicker Explorer Tree widget: A new widget type has been added to SA XT's Dashboard page the Explorer Tree which displays a tree UI for SA Definition and Diagrams
- This is in addition to the standard Explorer tree, which is not being removed as it has other features the new widget doesn't have





Headlines

SA XT Diagramming

- SA XT now supports editing of representationally consistent hierarchy diagrams.
- SA XT now supports use of listof type property in hierarchy diagram





Headlines

SA XT

- SA XT Query Builder page now includes these reference options in the References dropdown (matching functionality in the SA rich client):
 - References Diagram
 - References Symbols
 - References Definitions
 - Referenced By Diagrams
 - Referenced By Symbols
 - Referenced By Definitions



Headlines

SAXT

- Date variables:
 - New Date variables have been added to SA XT reporting that enable users to make queries based on the current date. These new variables use a special formatting so that SA XT recognizes them and processes the time period correctly.
- Results on same page:
 - On the SA XT Query Builder page, previously when you submitted a query the report would open in a new tab or browser page. This was cumbersome if you wanted to make changes to the query and submit it again. Now when you submit a query, the results will load in a new section on the query builder page



SA Publisher Security Enhancement

Headlines

SA Publisher

- Change of SA Pub File Location:
 - Relocation of files: Due to the design choice by Microsoft that editable files no longer be stored and edited in the Program Files directory, the provided web files, templates, reports, stylesheets, and so on, used by SA Publisher have been moved to a new location in directory ProgramData. The default path for these files will now be: C:\ProgramData\UNICOM Systems\SA Publisher.



Enacted Client Change Requests

Headlines



- U22-1113: You can now attach generic ports to a BPMN Process symbol via the new IN keyword.
 - Example:

```
symbol "Event" in "Business Process" {
POSITION_RESTRICT_SUPPORT_TYPE "Process" IN "Business Process", "Call Activity" IN "Business Process"
SIZE_RESTRICT_ALLOW_RESIZE
depict like "Generic Port" }
```

• U50-3874: Fixed issue wherein the older, "Classic Explorer" was not behaving well starting in 11.4.10.2, due to removal of a prerequisite file that had been removed from the installation. File was re-added to the SA installation.



Agenda

Our Vision What's New

- □ SA 11.4.11
- □ SA 11.4.10.2
- □ SA 11.4.10.1
- □ SA 11.4.10
- □ SA 11.4.9.2
- □ SA 11.4.9.1
- □ SA 11.4.9

Product Roadmap

Company

Support

Your Feedback





Themed Enhancements


- Value Stream diagram
- □ TOGAF 10 Enhancements
- □ Ports for DoDAF 2, UAF, NAF
- New Color Picker Technology
- SA Diagramming Enhancements
- Customizable Metamodel Enhancements
- SA XT User Experience
- Beta of Image Recognition Importer
- □ SA REST & SA BI Enhancements





Themed Enhancements

- Value Stream diagram
- TOGAF 10 Enhancements
- □ Ports for DoDAF 2, UAF, NAF
- New Color Picker Technology
- SA Diagramming Enhancements
- Customizable Metamodel Enhancements
- SA XT User Experience
- Beta of Image Recognition Importer
- □ SA REST & SA BI Enhancements



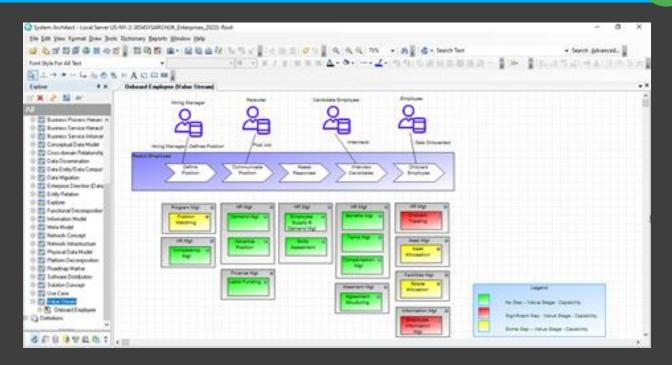


Frameworks: Value Stream Diagram

Headlines

Frameworks

- Value Stream diagram
 - As specified in TOGAF 10 Best Practice Guide





Themed Enhancements

- Value Stream diagram
- □ TOGAF 10 Enhancements
- □ Ports for DoDAF 2, UAF, NAF
- New Color Picker Technology
- SA Diagramming Enhancements
- Customizable Metamodel Enhancements
- SA XT User Experience
- Beta of Image Recognition Importer
- □ SA REST & SA BI Enhancements



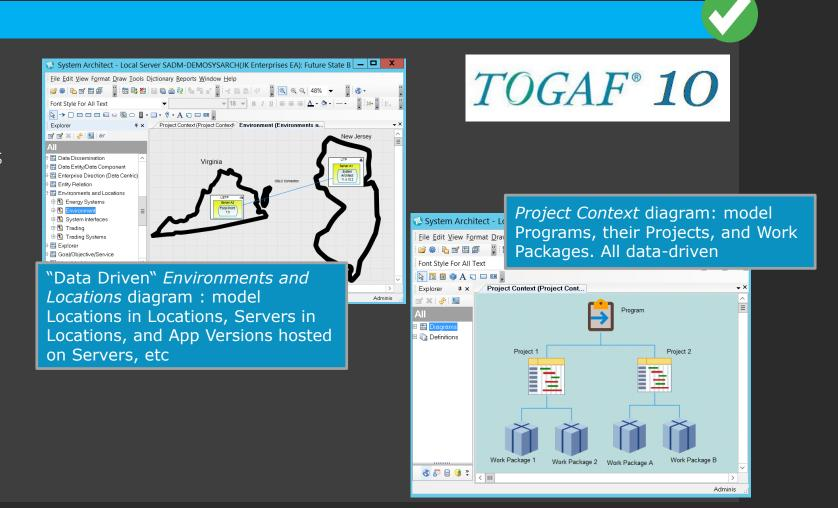


Frameworks: TOGAF 10 Enhancements

Headlines

Frameworks

- Additional TOGAF 10 Enhancements
 - Environments & Locations diagram
 - Project Context diagram





Themed Enhancements

- Value Stream diagram
- □ TOGAF 10 Enhancements
- □ Ports for DoDAF 2, UAF, NAF
- New Color Picker Technology
- SA Diagramming Enhancements
- Customizable Metamodel Enhancements
- SA XT User Experience
- Beta of Image Recognition Importer
- □ SA REST & SA BI Enhancements





Frameworks: Ports for DoDAF 2, UAF, & NAF

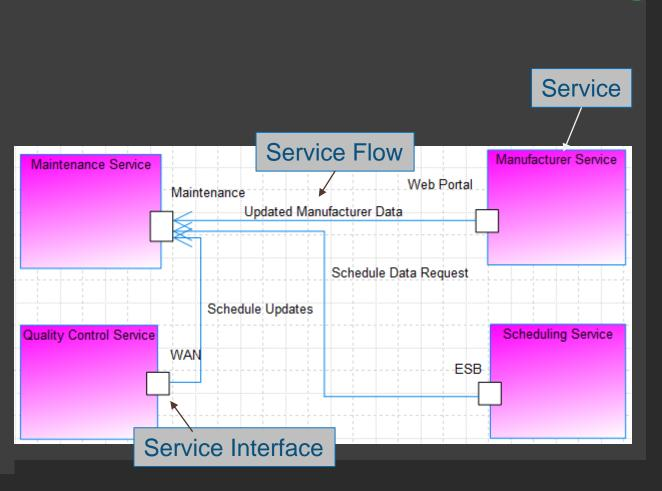
Headlines

Frameworks

- Ports for DoDAF 2, UAF, & NAF 4.0
 - Generic Ports available to model interfaces for Systems, Performers, and for Services
 - Port auto-affixes itself to an edge of symbol









Themed Enhancements

- Value Stream diagram
- □ TOGAF 10 Enhancements
- □ Ports for DoDAF 2, UAF, NAF
- New Color Picker Technology
- SA Diagramming Enhancements
- Customizable Metamodel Enhancements
- SA XT User Experience
- Beta of Image Recognition Importer
- □ SA REST & SA BI Enhancements





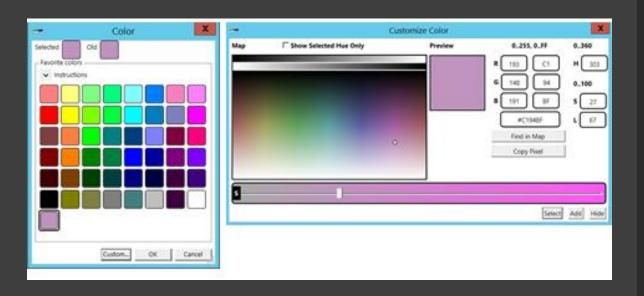
Usability: New Color Picker Technology

Headlines



Usability


- New Color Picker Technology
 - Entirely new functionality for selection of colors now allows use of a savable, adjustable palette and an enhanced color customization tool
 - Includes eye-dropper to pick color off desktop
 - Available in SA XT as well





Themed Enhancements

- Value Stream diagram
- TOGAF 10 Enhancements
- □ Ports for DoDAF 2, UAF, NAF
- New Color Picker Technology
- SA Diagramming Enhancements
- Customizable Metamodel Enhancements
- SA XT User Experience
- Beta of Image Recognition Importer
- □ SA REST & SA BI Enhancements

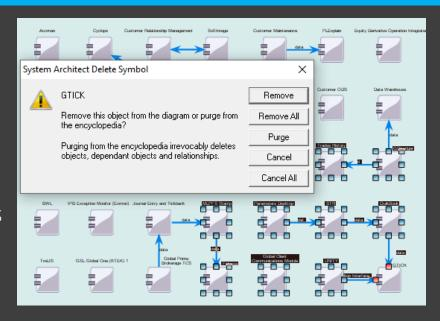




Headlines

Usability

- SA Diagramming "Remove All" and "Cancel All" options for symbols
 - Remove all selected symbols from the diagram without further prompts, or Cancel All
- Moving Contained Symbols
 - Users may now control whether embedded symbols are moved when moving a containing symbol via an option in Tools, Preferences



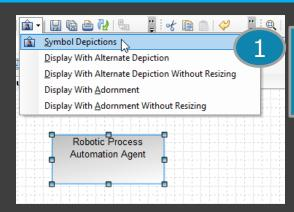


Headlines

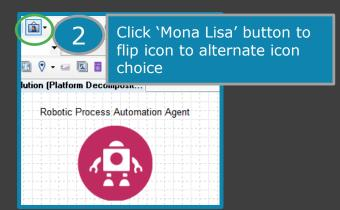


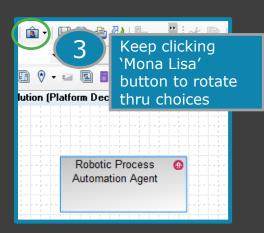
Usability

- 'Mona Lisa' Enhancements
 - Additional symbol depiction presentation options made available in a dropdown menu from the Symbol Depictions button. Easier to flip symbol between presentation modes.



Select Symbol Depictions aka 'Mona Lisa' button to change from rectangle to other alternate icon choices





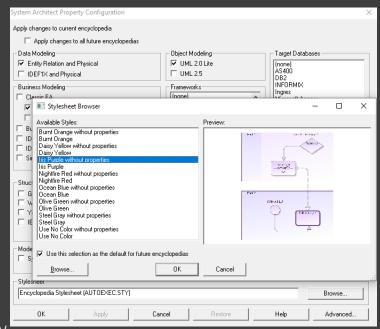


Headlines



Usability

- Displayable Property Enhancements
 - Stylesheets have been introduced which have no displayable properties turned on. Available in Customize Method Support dialog.
- Pen Width Enhancement
 - A pen selection of width 2 has been added to the Pen Style dialog
- SA Explorer: Launch Properties Dialog for a Diagram Without Opening It
 - Previously, it was necessary to open a diagram before launching the properties dialog from the diagram window

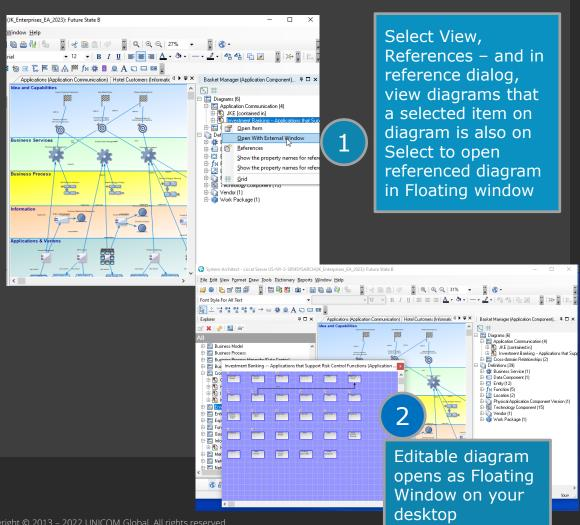




Headlines

Usability


- Opening Diagrams to External Windows via References
 - It is now possible to open diagrams in external windows from the References pane.





Themed Enhancements

- Value Stream diagram
- □ TOGAF 10 Enhancements
- □ Ports for DoDAF 2, UAF, NAF
- New Color Picker Technology
- SA Diagramming Enhancements
- Customizable Metamodel Enhancements
- SA XT User Experience
- Beta of Image Recognition Importer
- □ SA REST & SA BI Enhancements





Customizable Metamodel Language Enhancements

Headlines

Customizable Metamodel

- SA Choices List
 - Ability has been added to hide the key of an object in the Choices list - previously, the BROWSER { OMITKEY }, BROWSER { SHOW }, and BROWSER { SHOW NAMEONLY } command was honored only in the Explorer window
- GUID String is Now Displayed After the Name
 - For definitions that are keyed by their own GUID (available in user-specified metamodels) the GUID is now displayed at the end of the name in a Choices list.





Themed Enhancements

- Value Stream diagram
- TOGAF 10 Enhancements
- □ Ports for DoDAF 2, UAF, NAF
- New Color Picker Technology
- SA Diagramming Enhancements
- Customizable Metamodel Enhancements
- SA XT User Experience,
- Beta of Image Recognition Importer
- □ SA REST & SA BI Enhancements





SA XT: User Experience Enhancements

Headlines



SA XT User Experience

- SA XT Diagram Editor
 - Modal dialogs have been introduced to perform tasks such as selecting encyclopedia objects via Choices, attaching Child diagrams, and adding a picture to a diagram - versus opening the dialog in a new browser as was previous behavior
- Mouse scroll Now Scrolls the Diagram
- Right-click Popup Menu Enhancement:
 - The right-click context menu will not appear beyond the visible space when clicking close to window edges.





Themed Enhancements

- Value Stream diagram
- □ TOGAF 10 Enhancements
- □ Ports for DoDAF 2, UAF, NAF
- New Color Picker Technology
- SA Diagramming Enhancements
- Customizable Metamodel Enhancements
- SA XT User Experience
- Beta of Image Recognition Importer
- SA REST & SA BI Enhancements





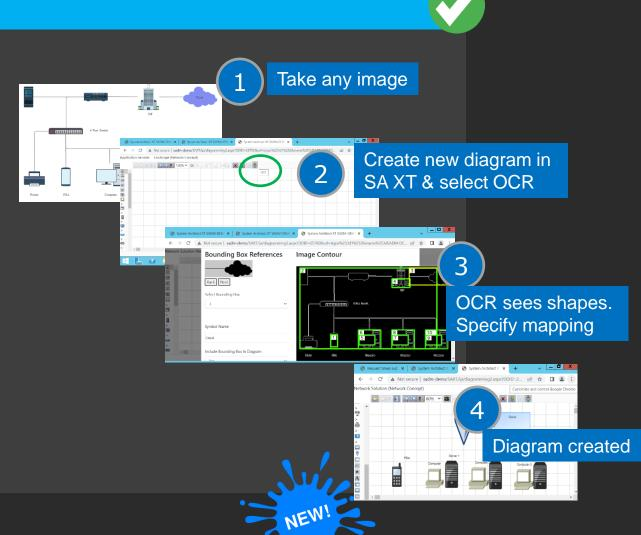
New Image Recognition Importer

Headlines

Intelligent Import

Beta of New Image Recognition Importer

- A beta version of a new SA XT Image Recognition Importer tool is available in SA XT Diagram Editor.
- This new feature allows users to import pictures of diagrams of various types such as jpg, png, and svg into an encyclopedia
- The Image Recognition Importer identifies symbols and lines in the picture, and offers the user a choice on what definition type in System Architect the symbol or line should be mapped into.
- This tool can act as an intermediary between SA and other products so that the user can build diagrams quickly and efficiently without having to have extensive knowledge of SA.





Enacted Client Change Requests

Headlines



• U10-6323: Enabled ZOOM keyword for Instances of definitions.

.



Themed Enhancements

- Value Stream diagram
- □ TOGAF 10 Enhancements
- □ Ports for DoDAF 2, UAF, NAF
- New Color Picker Technology
- SA Diagramming Enhancements
- Customizable Metamodel Enhancements
- SA XT User Experience
- Beta of Image Recognition Importer
- SA REST & SA BI Enhancements





Integrations: SA BI & REST Enhancements

Headlines



Integrations

SA BI Integration Enhancement

• SA REST URL timeout: SA Business Intelligence (BI) Integration pulls encyclopedia details from the SA Rest Service, and, for very large property sets, that SA Rest pull might timeout. In this release, a new configuration setting is available to override that timeout period

• SA REST Enhancement

 Authentication through Service Account: The SA Rest Service had a limitation that if the SA Rest Service is running on a different machine than the Database server, it had to be configured with Basic Authentication. A new configuration option has been added that allows SA Rest Service to use the "Log On As" user credential to make database connections, making Windows Authentication possible..





Client Change Requests Enacted in 11.4.10.2

Headlines



• U10-6323: The ZOOMED keyword of the customizable metamodel language has been made to work with Instances of definitions.



Agenda

Our Vision What's New

- □ SA 11.4.11
- □ SA 11.4.10.2
- □ SA 11.4.10.1
- □ SA 11.4.10
- □ SA 11.4.9.2
- □ SA 11.4.9.1
- □ SA 11.4.9

Product Roadmap

Company

Support

Your Feedback





Themed Enhancements

- □ UAF 1.2
- □ "Magic Line"
- "Help Me Pick a Line" Enhancements
- Line Routing Enhancements
- Floating Diagram Enhancements
- Quality of Pictures on Diagrams
- "Show Me the Metamodel" Enhancements
- SA XT Usability Enhancements



Themed Enhancements

- □ UAF 1.2
- □ "Magic Line"
- "Help Me Pick a Line" Enhancements
- Line Routing Enhancements
- Floating Diagram Enhancements
- Quality of Pictures on Diagrams
- "Show Me the Metamodel" Enhancements
- SA XT Usability Enhancements



Frameworks: UAF 1.2

Headlines

Frameworks

UAF 1.2

- UAF 1.2 is now supported, enhancing the existing UAF support.
- New diagram and definition types are provided; some existing properties are renamed to adhere to the UAF 1.2 specification
- New Strategic Value Stream and Motivation Views
- As with existing UAF support, you can open a DoDAF 2 architecture with UAF turned on, and System Architect will do appropriate upgrade

SERVERS

PROXY
WEB

FIRE WALL

OB

F

77× 2 1

Challenges, Opportunities, Drivers, Goals, and Stakeholders on the Strategic Motivation View



Themed Enhancements

- □ UAF 1.2
- "Magic Line"
- "Help Me Pick a Line" Enhancements
- Line Routing Enhancements
- Floating Diagram Enhancements
- Quality of Pictures on Diagrams
- "Show Me the Metamodel" Enhancements
- SA XT Usability Enhancements



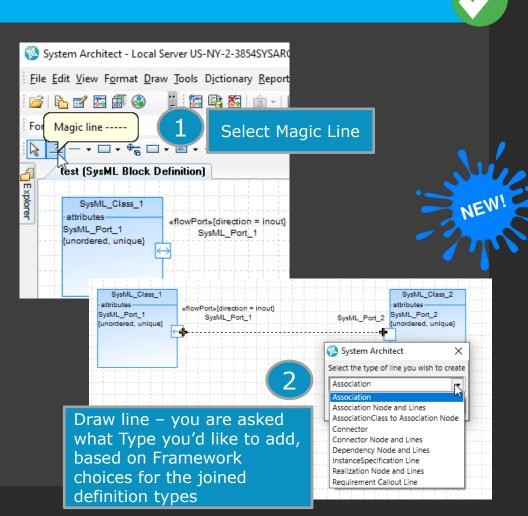
Usability: New "Magic Line"

Headlines

Usability

"Magic Line"

• A new "Magic Line" wizard is available on all diagram types. You can use it to draw a line between two symbols and System Architect will ask you what type of line you want it to be, within context of what the Framework metamodel allows





Themed Enhancements

- □ UAF 1.2
- "Magic Line"
- "Help Me Pick a Line" Enhancements
- Line Routing Enhancements
- Floating Diagram Enhancements
- Quality of Pictures on Diagrams
- "Show Me the Metamodel" Enhancements
- SA XT Usability Enhancements



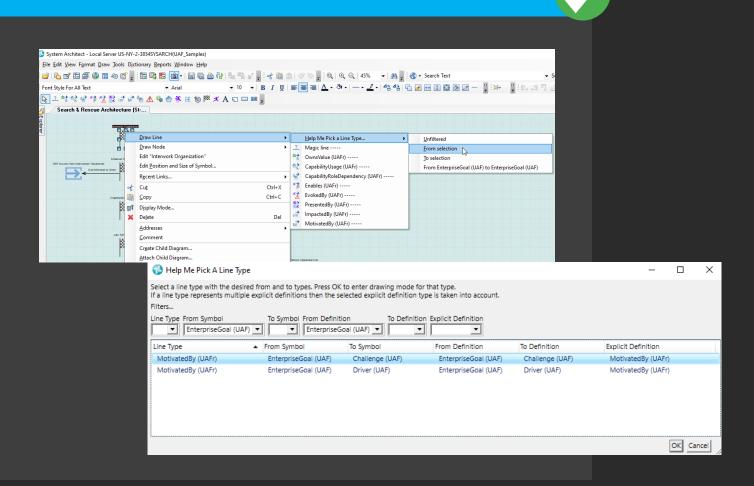
Usability: "Help Me Pick a Line" Enhancements

Headlines



"Help Me Pick a Line" Enhancements

- 'Help Me Pick a Line Type' wizard now pre-filters the options for what line types you can choose, based on what symbol you have selected
- In addition, the dialog that presents line type options has improved sorting and the connection data presented is permanently cached so that it does not take a long time to collect on complicated diagrams





Themed Enhancements

- □ UAF 1.2
- "Magic Line"
- "Help Me Pick a Line" Enhancements
- Line Routing Enhancements
- Floating Diagram Enhancements
- Quality of Pictures on Diagrams
- "Show Me the Metamodel" Enhancements
- □ SA XT Usability Enhancements





Usability: Line Routing Enhancements

Headlines



Usability

Line Routing Enhancements

 For new diagrams, regarding lines, there are two new preference options available for controlling the default state for diagram auto-routing and assignment of connections. Select Tools, Preferences to turn them on/off





Themed Enhancements

- □ UAF 1.2
- □ "Magic Line"
- "Help Me Pick a Line" Enhancements
- Line Routing Enhancements
- Floating Diagram Enhancements
- Quality of Pictures on Diagrams
- "Show Me the Metamodel" Enhancements
- SA XT Usability Enhancements



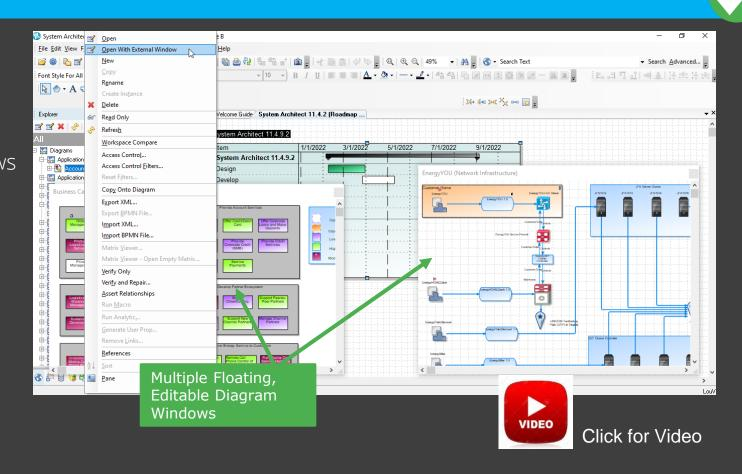
Usability: Floating Diagram Enhancements

Headlines

Usability

Floating Diagram Enhancements

 The position of all open (floating) Explorer windows and all open (floating) external Framework windows are now remembered across sessions and change of encyclopedia and workspace





Themed Enhancements

- □ UAF 1.2
- □ "Magic Line"
- "Help Me Pick a Line" Enhancements
- Line Routing Enhancements
- Floating Diagram Enhancements
- Quality of Pictures on Diagrams
- "Show Me the Metamodel" Enhancements
- SA XT Usability Enhancements





Usability: Quality of Pictures on Diagrams

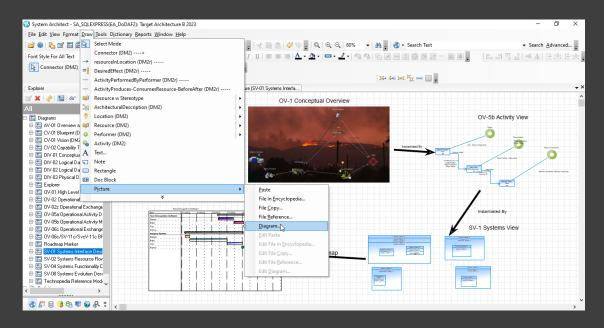
Headlines



Usability

Quality of Pictures on Diagrams

 Improvements have been made to the quality of pictures of diagrams that you can place on a diagram to get a 50,000foot view



Click for Video





Themed Enhancements

- □ UAF 1.2
- □ "Magic Line"
- "Help Me Pick a Line" Enhancements
- Line Routing Enhancements
- Floating Diagram Enhancements
- Quality of Pictures on Diagrams
- □ "Show Me the Metamodel" Enhancements
- SA XT Usability Enhancements



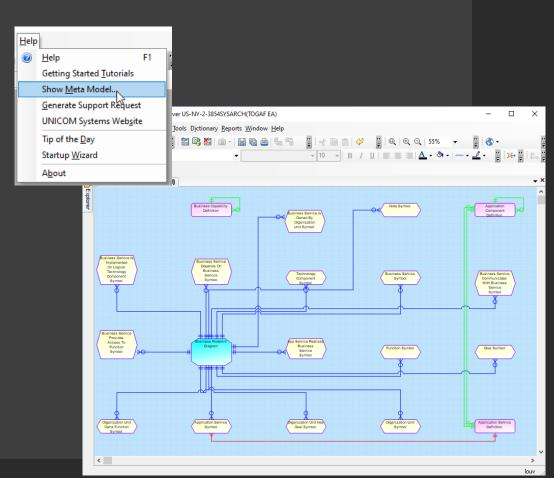
Metamodel: "Show Me the Metamodel" Enhancements

Headlines

Metamodel

"Show Me the Metamodel" Enhancements

• The automatic Meta Model diagram has been enhanced so that it no longer shows two lines for mirrored relationships, which created a diagram with more lines than needed





Themed Enhancements

- □ UAF 1.2
- □ "Magic Line"
- "Help Me Pick a Line" Enhancements
- Line Routing Enhancements
- Floating Diagram Enhancements
- Quality of Pictures on Diagrams
- "Show Me the Metamodel" Enhancements
- SA XT Usability Enhancements



SA XT Web Client Usability Enhancements

Headlines

Web Client

SA XT Usability Enhancements

- SAXT provides ability for users to customize SA XT page layout by using a configuration file called a PageFile.
- New customization options allow users to enhance SAXT usability. A sample PageFile (SAXT\PageFiles\commercial_10-1.xml) is provided that demonstrates the following new navigation and widget functionality:
 - SA XT Navigation: You can now customize which links are shown in the SA XT header bar via an XML element in the PageFile
 - SA XT Home Page Dashboard Widgets: You may now add a section to home page that mimics functionality of My Dashboard page.





Client Change Requests Enacted in 11.4.10.1

Headlines



- U36-8677: Opening a specific UML diagram caused SA to crash under certain circumstances.
- U10-6931: The customizable metamodel CHAPTER_ORDER command allowed users to enter the same chapter twice, which caused SA to crash.
- U55-1894: For XSD reverse engineering into a Class diagram, duplicate lines were created by the reverse engineering.



Agenda

Our Vision What's New

- □ SA 11.4.11
- □ SA 11.4.10.2
- □ SA 11.4.10.1
- □ SA 11.4.10
- □ SA 11.4.9.2
- □ SA 11.4.9.1
- □ SA 11.4.9

Product Roadmap

Company

Support

Your Feedback





Themed Enhancements

- □ Frameworks: TOGAF 10 Support
- Usability: Apply Custom Graphics
- Usability: File Manager Enhancements
- Usability: Explorer Tree Custom Capability
- Analytics: Additional Icon Positioning
- Metamodel Diagram Enhancements
- Harvest: Enhancements to Visio Mapper
- Web Reporting: Dashboard Enhancements
- Partners: Encryption for USRPROPS





Themed Enhancements

- □ Frameworks: TOGAF 10 Support
- Usability: Apply Custom Graphics
- Usability: File Manager Enhancements
- Usability: Explorer Tree Custom Capability
- Analytics: Additional Icon Positioning
- Metamodel Diagram Enhancements
- Harvest: Enhancements to Visio Mapper
- Web Reporting: Dashboard Enhancements
- Partners: Encryption for USRPROPS

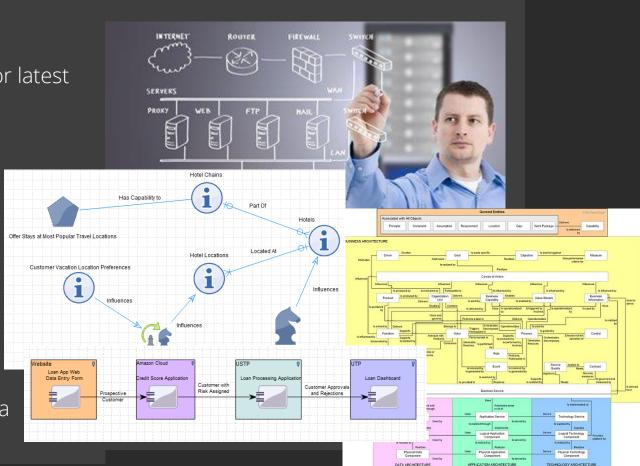




Headlines


Frameworks

- TOGAF 10
 - Enhancements to certified TOGAF 9.2 Support for latest version of the Open Group EA Framework
 - Improved Metamodel
 - New Diagram Types
 - Information Model
 - Data Migration
 - Conceptual Data Model
 - Application Migration
 - Solution Concept
 - Additional Catalogs (Reports)
 - Additional Matrices
 - Enhanced JK Enterprises example encyclopedia
 - Help Maps to TOGAF 10 Solution Guides



Themed Enhancements

- □ Frameworks: TOGAF 10 Support
- Usability: Apply Custom Graphics
- Usability: File Manager Enhancements
- Usability: Explorer Tree Custom Capability
- Analytics: Additional Icon Positioning
- Metamodel Diagram Enhancements
- Harvest: Enhancements to Visio Mapper
- Web Reporting: Dashboard Enhancements
- Partners: Encryption for USRPROPS

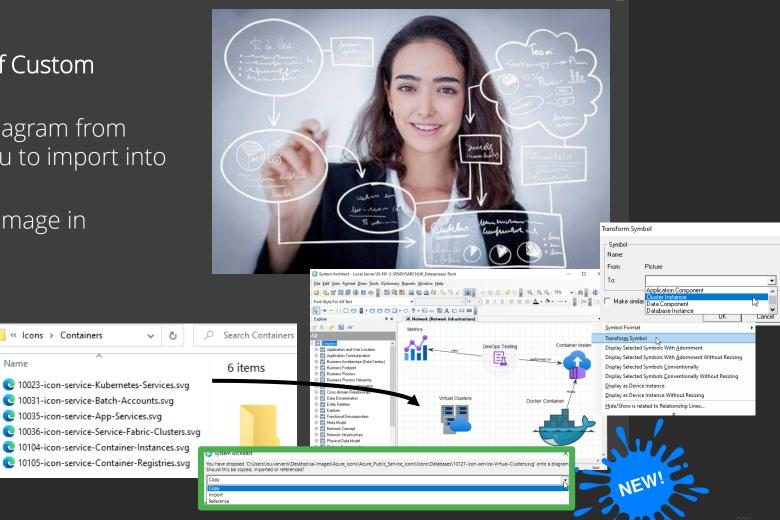




Headlines

Usability

- Enhancements for Easy Adoption of Custom Graphics
 - Drag-and-drop graphic into SA diagram from Windows Explorer – SA allows you to import into Files table
 - Override default or stereotyped image in definition (vs Symbol tab)





« Icons > Containers


10023-icon-service-Kubernetes-Services.svg

10104-icon-service-Container-Instances.svg 10105-icon-service-Container-Registries.svg

10031-icon-service-Batch-Accounts.svg 10035-icon-service-App-Services.svg

Themed Enhancements

- □ Frameworks: TOGAF 10 Support
- Usability: Apply Custom Graphics
- Usability: File Manager Enhancements
- Usability: Explorer Tree Custom Capability
- Analytics: Additional Icon Positioning
- Metamodel Diagram Enhancements
- Harvest: Enhancements to Visio Mapper
- Web Reporting: Dashboard Enhancements
- Partners: Encryption for USRPROPS

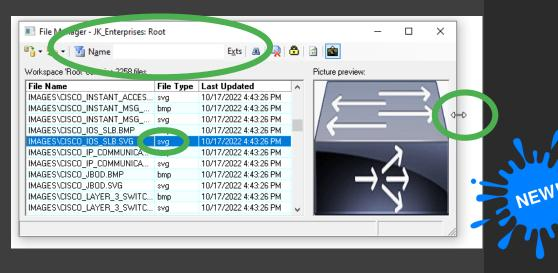




Headlines

Usability

- File Manager Enhancements
 - Image thumbnails are now presented for SVG and PNG files
 - File Manager window can now be stretched, & provides a filter for types of files presented





Themed Enhancements

- □ Frameworks: TOGAF 10 Support
- Usability: Apply Custom Graphics
- Usability: File Manager Enhancements
- Usability: Explorer Tree Custom Capability
- Analytics: Additional Icon Positioning
- Metamodel Diagram Enhancements
- Harvest: Enhancements to Visio Mapper
- Web Reporting: Dashboard Enhancements
- Partners: Encryption for USRPROPS






Headlines **Usability** • Explorer Tree – Enhanced Available diagrams and definitions: ☐ Diagrams Customizability □ Activity Sort Application and User Location Application Communication • New Configure Tabs option has Pane Application Migration ☐ Auto-Decomposition been added to the Explorer tree Expand/Collapse Groups ■ Business Architecture (Data Centric) Business Capability Hiera Rename Explorer Tab Configure Tabs... Business Capability Map 1. Right-mouse click on Explorer Business Footprint Rename Tab ☐ Business Model Full name: tree and select Configure ☐ Business Process New Tab 11 ☐ Business Process Hierar Short name: □ Business Process Hierar Tabs... New Tab 11 All Methods 2. Create new tab(s) and specify Cancel Business Organization Technology what diagram and definition UML 2 Location TOGAF 10 Strategy types to list or Edit existing Configure Tab tabs Add New Delete Rename.. Reset... Save Explorer Tabs Explorer Configuration File Explorer tab options for this and all other encyclopedias will be saved in 'BrowserTabsDefault.xml' 3. Save configuration C:\Users\lou, varveris\AppData\Local\Telelog...\BrowserTabsDefault.xml Explorer tab options for this encyclopedia will be saved in 'EncyBrowserTabs.xml' Open Existing.. Reset All. Explorer tab options for this and all other encyclopedias will be saved in the file named below. Cancel C:\Users\lou, varveris\AppData\Local\Telelogic\System Architect\BrowserTabsDefault, xml



Themed Enhancements

- □ Frameworks: TOGAF 10 Support
- Usability: Apply Custom Graphics
- Usability: File Manager Enhancements
- Usability: Explorer Tree Custom Capability
- Analytics: Additional Icon Positioning
- Metamodel Diagram Enhancements
- Harvest: Enhancements to Visio Mapper
- Web Reporting: Dashboard Enhancements
- Partners: Encryption for USRPROPS

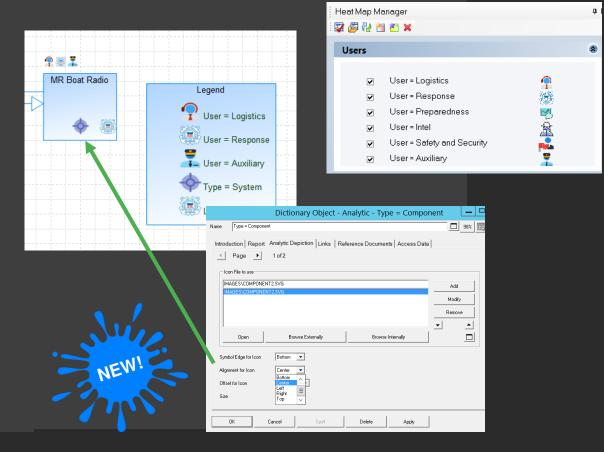




Headlines

Analytics


- Enhanced Icon Positioning
 - Analytic icons can now be centered on a symbol edge
- Heatmap Manager Improvement
 - SVG and PNG icons now presented in the Heat Map Manager and Analytic Builder Wizard





Themed Enhancements

- □ Frameworks: TOGAF 10 Support
- Usability: Apply Custom Graphics
- Usability: File Manager Enhancements
- Usability: Explorer Tree Custom Capability
- Analytics: Additional Icon Positioning
- Metamodel Diagram Enhancements
- Harvest: Enhancements to Visio Mapper
- Web Reporting: Dashboard Enhancements
- Partners: Encryption for USRPROPS

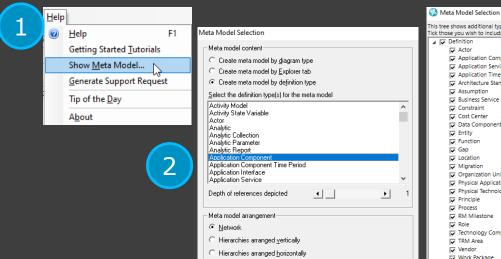




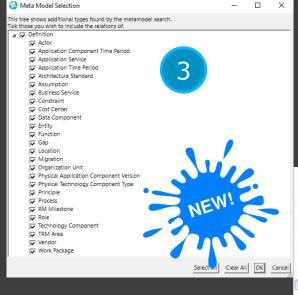
Headlines

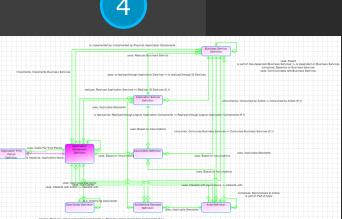
Metamodel Diagram

- Dialog Introduced to Choose Related Types
 - Goal: Show Metamodel without Complexity



Include <u>h</u>idden properties








Cancel

Themed Enhancements

- □ Frameworks: TOGAF 10 Support
- Usability: Apply Custom Graphics
- Usability: File Manager Enhancements
- Usability: Explorer Tree Custom Capability
- Analytics: Additional Icon Positioning
- Metamodel Diagram Enhancements
- Harvest: Enhancements to Visio Mapper
- Web Reporting: Dashboard Enhancements
- Partners: Encryption for USRPROPS

Full list of new features: https://www.teamblue.unicomsi.com/unicom-system-architect-11-4-10-web.html





Headlines

Harvesting Information

• Visio Mapper Enhanced; Import for Data Centric Diagrams






Themed Enhancements

- □ Frameworks: TOGAF 10 Support
- Usability: Apply Custom Graphics
- Usability: File Manager Enhancements
- Usability: Explorer Tree Custom Capability
- Analytics: Additional Icon Positioning
- Metamodel Diagram Enhancements
- Harvest: Enhancements to Visio Mapper
- Web Reporting: Dashboard Enhancements
- Partners: Encryption for USRPROPS

Full list of new features: https://www.teamblue.unicomsi.com/unicom-system-architect-11-4-10-web.html



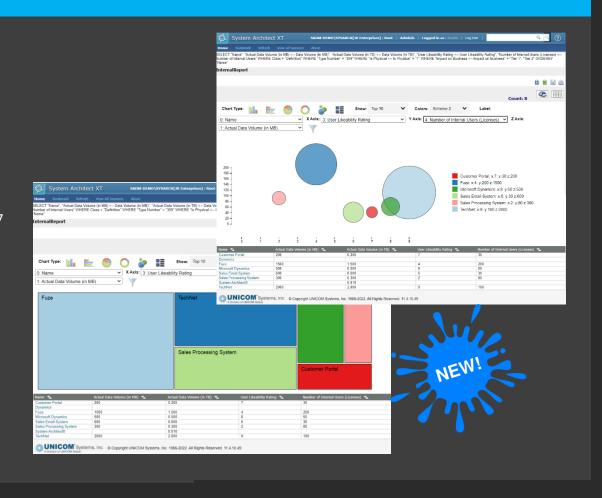


SA XT 11.4.10

Headlines

Ask the Architecture Questions

- SA XT Dashboard Enhancements
 - Bubble Charts
 - Tree Map
 - Gannt Chart
 - Update of D3 Gadgets from V3 to V7





Themed Enhancements

- □ Frameworks: TOGAF 10 Support
- Usability: Apply Custom Graphics
- Usability: File Manager Enhancements
- Usability: Explorer Tree Custom Capability
- Analytics: Additional Icon Positioning
- Metamodel Diagram Enhancements
- Harvest: Enhancements to Visio Mapper
- Web Reporting: Dashboard Enhancements
- Partners: Encryption for USRPROPS

Full list of new features: https://www.teamblue.unicomsi.com/unicom-system-architect-11-4-10-web.html





Headlines

Partner Solutions

• Encryption to Solution Props for Enhanced Business Partner Solutions





Enacted Client Change Requests



- U10-6150: Margin added around diagram in saved svg image
- U10-6337: Fixed issue where Duplicate GUID verify errors occurred after symbol transformation
- U10-6414: Now able to create multiple instances with the same name from the same definition using ASGUID
- U10-6441: Fixed issue where gradients were presented inconsistently on pictures of diagrams
- U68-4285: Fixed issue wherein names with a colon in them caused the name to get truncated in a HetereogeneousOneOf property
- U68-4315: Fixed issue wherein ZOOMABLE ZOOMED with ASGRID presented strange GUI textbox
- U68-4324: Fixed issue where you were unable to Copy a definition with ASGUID using the same Name
- U68-4912: Fixed issue wherein CSV import of UML Class method definitions wer not appearing in reports
- U79-1878: Fixed issue wherein File Manager grid rows did not size to fit contents



Agenda

Our Vision What's New

- □ SA 11.4.11
- □ SA 11.4.10.2
- □ SA 11.4.10.1
- □ SA 11.4.10
- □ SA 11.4.9.2
- □ SA 11.4.9.1
- □ SA 11.4.9

Product Roadmap

Company

Support

Your Feedback





Themed Enhancements

- Frameworks: sysML/UML 2.5 Line Drawing
- Usability: Apply Custom Graphics
- Usability: Diagramming Enhancements
- Usability: Multiple Parents in Hierarchy
- Analysis: Explorer Diagram Enhancements
- Performance: In SA and SA XT
- Communication: SA Pub Enhancements
- □ Integration: OSLC Global Config Phase 3

Full list of new features: https://www.teamblue.unicomsi.com/unicom-system-architect-11-4-9-2-web.htmll

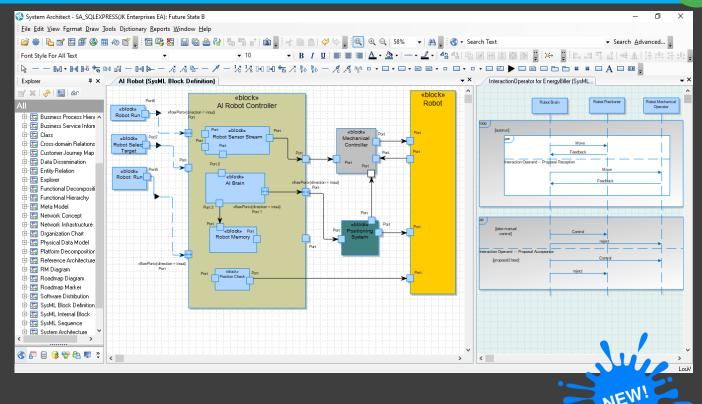




Frameworks: sysML & UML 2.5 Line Drawing

- Line Drawing Enhancements to sysML & UML 2.5
 - Binary Association, Connector, Extension and Information Flow lines can be shown as single line symbol even though it is really a multi-part join








Themed Enhancements

- □ Frameworks: sysML/UML 2.5 Line Drawing
- Usability: Apply Custom Graphics
- Usability: Diagramming Enhancements
- Usability: Multiple Parents in Hierarchy
- Analysis: Explorer Diagram Enhancements
- □ Performance: In SA and SA XT
- Communication: SA Pub Enhancements
- □ Integration: OSLC Global Config Phase 3

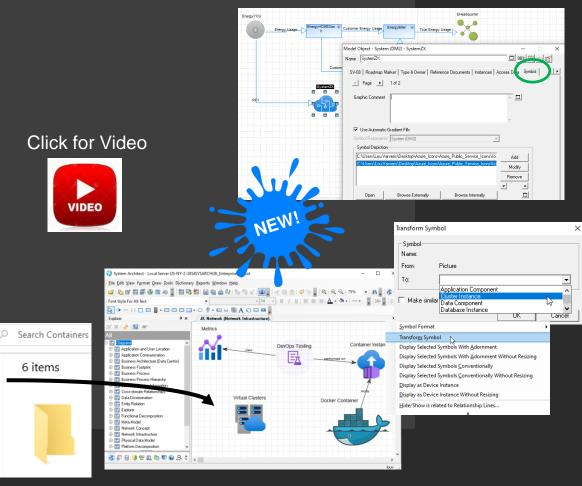




Usability: Custom Graphics

Headlines

- Symbol Name Auto-Positioning
 - Names and graphic comments of symbols are now automatically positioned outside a symbol when turning on Depict as Alternate Symbol, instead of needing to manually specify it.
 - Use "Mona Lisa" button to flip symbols between modes
- Transform Symbol to Definition Type of Framework
 - Drop your own icon onto a diagram, which is defined as Symbol, and then transform it so that it represents a definition in the chosen framework (TOGAF, DoDAF 2, ArchiMate, etc).





Icons > Containers

10023-icon-service-Kubernetes-Services.svg

10036-icon-service-Service-Fabric-Clusters.svg


10104-icon-service-Container-Instances.svg
 10105-icon-service-Container-Registries.svg

10031-icon-service-Batch-Accounts.svg

10035-icon-service-App-Services.svg

Themed Enhancements

- □ Frameworks: sysML/UML 2.5 Line Drawing
- Usability: Apply Custom Graphics
- Usability: Diagramming Enhancements
- Usability: Multiple Parents in Hierarchy
- Analysis: Explorer Diagram Enhancements
- □ Performance: In SA and SA XT
- Communication: SA Pub Enhancements
- □ Integration: OSLC Global Config Phase 3

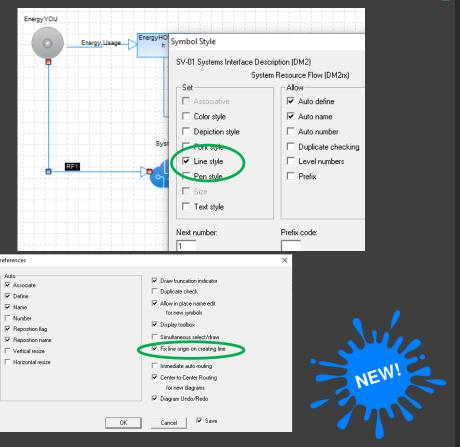




Usability: Diagramming




- Line Style Supported in Symbol Stylesheet
 - Line style is now supported in the symbol stylesheet.
 Up until now, there was a session-wide default that
 could be set, and certain diagram types have had
 default line styles programmed for them. From this
 release, the configuration stored in the symbol
 stylesheet will override those
- New Line Drawing Option
 - A new line drawing option is available wherein the origin of the line remains fixed as you draw. The option is available in the Tools, Preferences dialog: 'Fix line origin when creating lines'.





Themed Enhancements

- □ Frameworks: sysML/UML 2.5 Line Drawing
- Usability: Apply Custom Graphics
- Usability: Diagramming Enhancements
- Usability: Multiple Parents in Hierarchy
- Analysis: Explorer Diagram Enhancements
- Performance: In SA and SA XT
- Communication: SA Pub Enhancements
- □ Integration: OSLC Global Config Phase 3

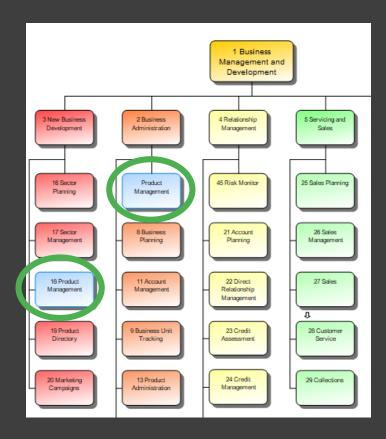




Architecture: Multiple Parents in Data Centric Hierarchy




- Data Centric Hierarchy & Box-in-Box Diagrams
 Support Multiple Parents
 - You may now build data centric hierarchy diagrams wherein a child has multiple parents, as well as diagrams with one symbol inside another (referred to as 'box-in-box' diagram types; example system of systems).
 - Support is also provided for the same definition appearing more than once on a hierarchy diagram.





Themed Enhancements

- □ Frameworks: sysML/UML 2.5 Line Drawing
- Usability: Apply Custom Graphics
- Usability: Diagramming Enhancements
- Usability: Multiple Parents in Hierarchy
- Analysis: Explorer Diagram Enhancements
- Performance: In SA and SA XT
- Communication: SA Pub Enhancements
- □ Integration: OSLC Global Config Phase 3

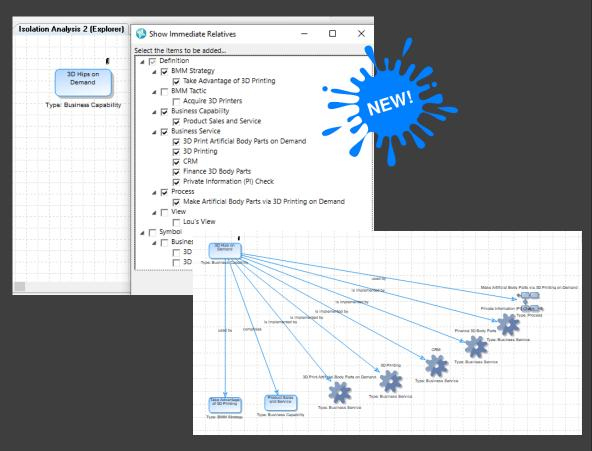




Analysis: Explorer Diagram Enhancements




- Explorer Diagram
 - Show Immediate Relatives now shows a tree where items to be added can be removed before committing the action
 - Now allows the merge of a relationship definition that has been dropped and expanded so that it has outgoing lines to its two references.





Themed Enhancements

- □ Frameworks: sysML/UML 2.5 Line Drawing
- Usability: Apply Custom Graphics
- Usability: Diagramming Enhancements
- Usability: Multiple Parents in Hierarchy
- Analysis: Explorer Diagram Enhancements
- Performance: In SA and SA XT
- Communication: SA Pub Enhancements
- □ Integration: OSLC Global Config Phase 3





Performance

Headlines



• Symbol diagram depictions are now only loaded when needed for a symbol.

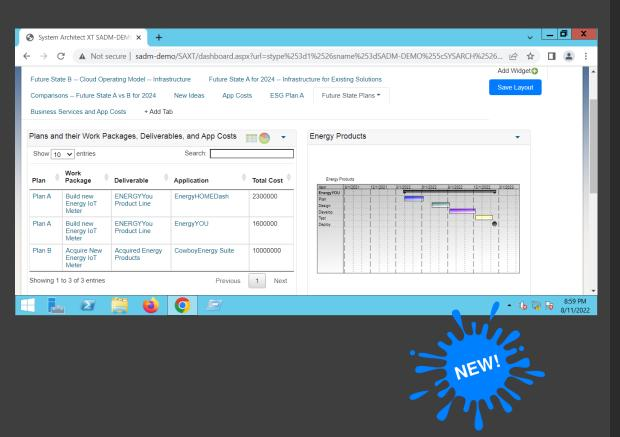




SA XT: Personalized Dashboard Performance



- Personalized Dashboards
 Performance
 - Widget content loads independently so the user does not have to wait for their whole dashboard to load before becoming usable.
 - •This enhances performance tremendously especially if the user had a dashboard with many tabs and many reports on each tab.
 - Adding new widgets happens dynamically without needing to reload the dashboard





Themed Enhancements

- □ Frameworks: sysML/UML 2.5 Line Drawing
- Usability: Apply Custom Graphics
- Usability: Diagramming Enhancements
- Usability: Multiple Parents in Hierarchy
- Analysis: Explorer Diagram Enhancements
- Performance: In SA and SA XT
- Communication: SA Pub Enhancements
- Integration: OSLC Global Config Phase 3

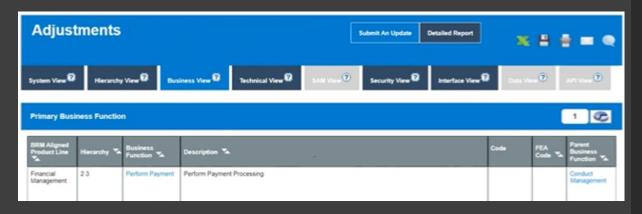




SA Publisher Usability Enhancements



- New "Tabbed" output stylesheet
 - A new stylesheet named "Tabbed Tables.xsl" has been added
 - Behaves similarly to Generic Definitions.xsl, except instead of displaying subreports one after another on page, a row of tab buttons are shown corresponding to the Subreports.
 - Users can click a tab to display the desired table of output.



- Lists.xsl stylesheet improved
 - SA Publisher output of any report using lists.xsl now allows users to sort by each column header, enable paging, and instant search for their output table.
 - Provided by lists.xsl now including reference to, and initialization of the 3rd party, open source DataTables script. More advanced options can be found at Datatables.net.



Themed Enhancements

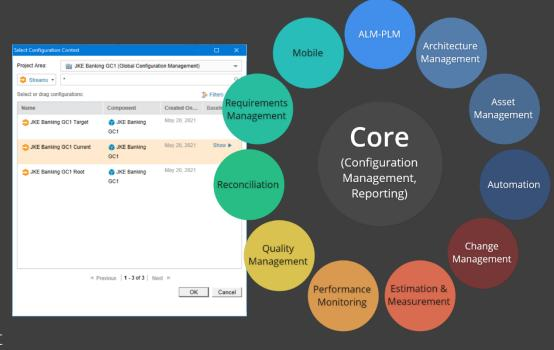
- □ Frameworks: sysML/UML 2.5 Line Drawing
- Usability: Apply Custom Graphics
- Usability: Diagramming Enhancements
- Usability: Multiple Parents in Hierarchy
- Analysis: Explorer Diagram Enhancements
- □ Performance: In SA and SA XT
- Communication: SA Pub Enhancements
- Integration: OSLC Global Config Phase 3





Integrations: OSLC Global Configurations, Phase 3

- Open Service Lifecycle Collaboration (OSLC) Global Configurations support
 - SA -> FWM:
 - Link creation from System Architect to IBM Engineering Workflow Management (EWM, formerly Rational Team Concert (RTC)) in the context of a Global Configuration.
 - Rich hover of links from System Architect to IBM EWM in the context of a Global Configuration.
 - Navigation to linked EWM resources in the context of a Global Configuration.
 - EWM -> SA:
 - Link creation from IBM EWM to System Architect in the context of a Global Configuration.
 - Rich hover of links from IBM EWM to System Architect in the context of a Global Configuration.







Enacted Client Change Requests



- U79-1453: Diagram Font Issue
- U79-1195: Name Field and Buttons disappeared from SAEdit dialog box when using extended monitor
- U50-7925: Route lines\Retain Connections and Diagram Auto Routing\Retain Connections were behaving incorrectly when there were multiple lines
- U50-7913: Using space-bar with arrow keys on a hierarchical diagram caused the child symbols to get shifted and/or disconnected
- U50-7856: Group box was smaller than contained Buttons
- U50-7854: CAUSESAPPLY did not work when property was updated by a VB macro
- U50-7657: Unable to drag and drop a definition from choices onto the diagram in the External Window
- 50-7538: Launching SA 11.4.9 showed message: "Could not load an object because it is not available on this machine"



Agenda

Our Vision What's New

- □ SA 11.4.11
- □ SA 11.4.10.2
- □ SA 11.4.10.1
- □ SA 11.4.10
- □ SA 11.4.9.2
- □ SA 11.4.9.1
- □ SA 11.4.9

Product Roadmap

Company

Support

Your Feedback






Themed Enhancements

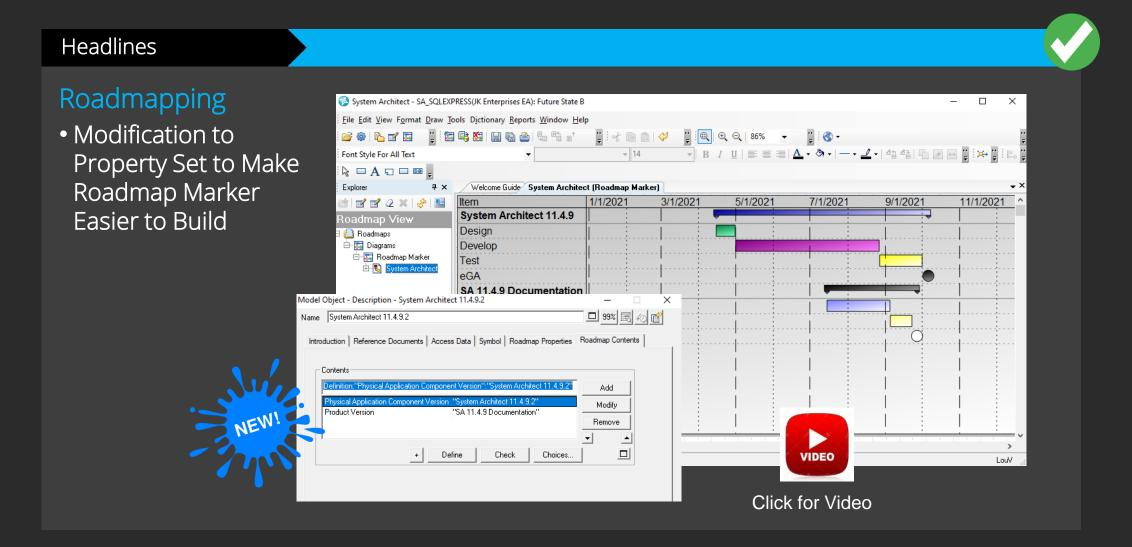
- Roadmap: Roadmap Marker Enhancements
- □ Frameworks: sysML & UML 2.5 Enhancements
- □ Frameworks: DoDAF 2 Enhancements
- Usability: Many Diagramming Enhancements
- Web: SA XT Diagramming Enhancements
- Customization: Additional Metamodel Types

Full list of new features: https://www.teamblue.unicomsi.com/unicomsystem-architect-11-4-9-1-web.htmll





Frameworks: Enhancements to Roadmap Marker Diagram





Themed Enhancements

- Roadmap: Roadmap Marker Enhancements
- □ Frameworks: sysML & UML 2.5 Enhancements
- □ Frameworks: DoDAF 2 Enhancements
- Usability: Many Diagramming Enhancements
- Web: SA XT Diagramming Enhancements
- Customization: Additional Metamodel Types

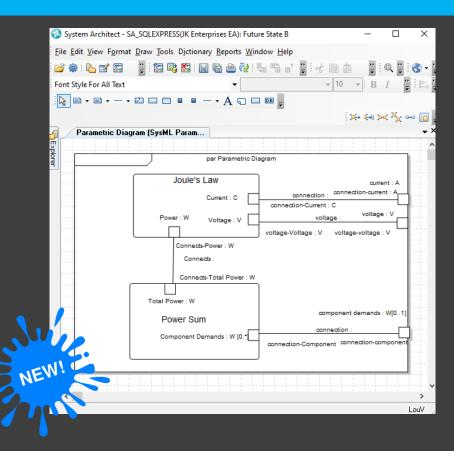
Full list of new features: https://www.teamblue.unicomsi.com/unicomsystem-architect-11-4-9-1-web.htmll





Frameworks: sysML & UML 2.5 Enhancements

- New diagram types added to sysML & new, precise UML 2.5 support:
 - Parametric diagram
 - State Machine diagram
 - Use Case diagram
 - Requirement diagram (sysML only)
- Dependency and Realization lines can now be drawn and managed as a single line symbol.
- Draw menus are simplified by new submenu functionality.





Themed Enhancements

- Roadmap: Roadmap Marker Enhancements
- □ Frameworks: sysML & UML 2.5 Enhancements
- □ Frameworks: DoDAF 2 Enhancements
- Usability: Many Diagramming Enhancements
- Web: SA XT Diagramming Enhancements
- Customization: Additional Metamodel Types

Full list of new features: https://www.teamblue.unicomsi.com/unicomsystem-architect-11-4-9-1-web.html

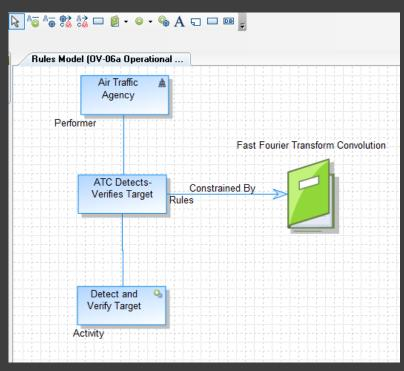




Frameworks: DoDAF 2 Enhancements



- Easier Creation of Instances
 - Users can create instances of definitions from nodetype symbols by right-mouse clicking on a symbol on a diagram.
 - This capability is available across any framework but is mostly used in DoDAF 2 and UAF
- OV-6a in DoDAF 2 now has more attractive drawing icons.





Themed Enhancements

- Roadmap: Roadmap Marker Enhancements
- □ Frameworks: sysML & UML 2.5 Enhancements
- □ Frameworks: DoDAF 2 Enhancements
- Usability: Many Diagramming Enhancements
- Web: SA XT Diagramming Enhancements
- Customization: Additional Metamodel Types

Full list of new features: https://www.teamblue.unicomsi.com/unicom-system-architect-11-4-9-1-web.htmll





Usability

Headlines



Symbol Depictions

- Symbol Depiction can now be set through a property in the Symbol Tab
 - This overrides the default symbol graphic set by the Depictions clause (used to set symbol graphic based on stereotype).
- Rename is available in the Explorer Tree for Diagrams & Definitions.

Symbol Layout

• Port Symbols can now be automatically aligned on the edge of the symbol that they are positioned on via the diagram's Alignment tools.

Line Drawing

- Center-to-Center Routing can now be set as the default for all new diagrams via an option in the Tools Preferences dialog.
- Better routing of lines when moving Lanes/Pools on BPMN diagrams.

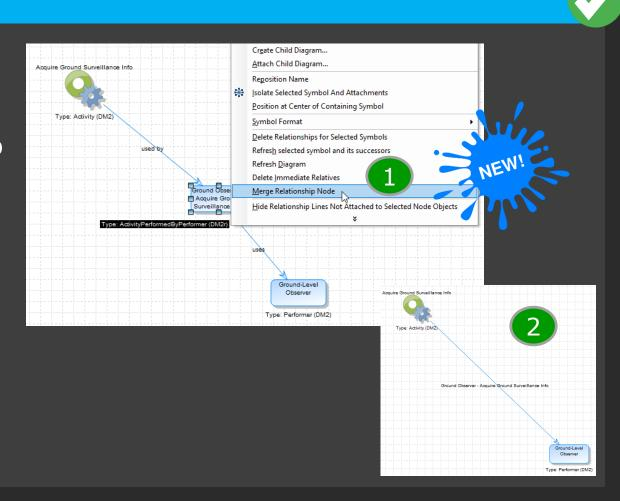


Usability

Headlines

Analysis via Explorer Diagram

• Explicit relationship Definition-type nodes on Explorer diagram can be merged in the same fashion as Group nodes.



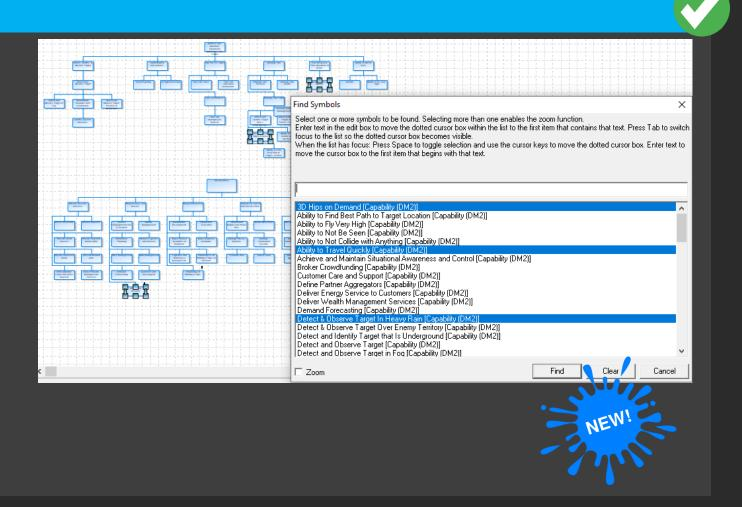


Usability

Headlines

Finding Symbols

• The Find Symbol dialog can handle multiple selections and can zoom the view to cover the selection.





Themed Enhancements

- Roadmap: Roadmap Marker Enhancements
- □ Frameworks: sysML & UML 2.5 Enhancements
- □ Frameworks: DoDAF 2 Enhancements
- Usability: Many Diagramming Enhancements
- Web: SA XT Diagramming Enhancements
- Customization: Additional Metamodel Types

Full list of new features: https://www.teamblue.unicomsi.com/unicomsystem-architect-11-4-9-1-web.htmll

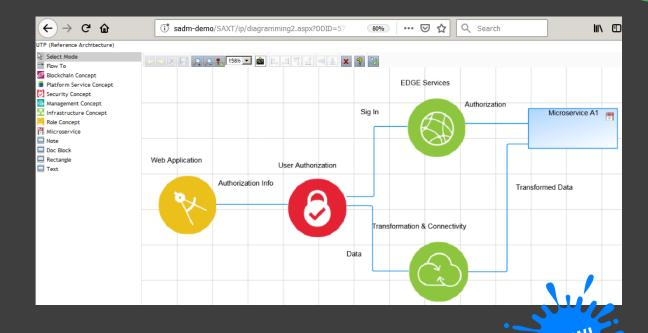




SA XT Diagramming

Headlines

• SA XT now supports stereotypedriven graphic icons





Themed Enhancements

- Roadmap: Roadmap Marker Enhancements
- □ Frameworks: sysML & UML 2.5 Enhancements
- □ Frameworks: DoDAF 2 Enhancements
- Usability: Many Diagramming Enhancements
- Web: SA XT Diagramming Enhancements
- Customization: Additional Metamodel Types

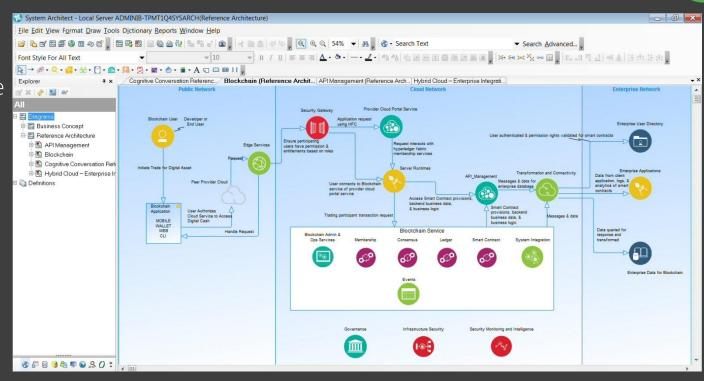
Full list of new features: https://www.teamblue.unicomsi.com/unicom-system-architect-11-4-9-1-web.html





Metamodel Customization

- Metamodel Extensibility
 - Support for 100 more user diagram types bringing the total to 200.
 - Support for 700 more user symbol types bringing the total to 1000.





Enacted Client Change Requests



- U36-7311: Size of "Description" property exceeded size of screen
- U50-7364: A user could not edit a Doc Block after a Merge/Export, but he/she could edit anything on the diagram
- U68-1915: : SA was allocating too much space for HETEROGENOUSONEOF
- U36-7280: Vulnerabilities found with mscomct2.ocx & richtx32.ocx after installing System Architect
- U36-7358: In SA-11.4.9, could not find SymbolMacros.mac
- U50-7574: Explicit relationship-based box-in-box relationship inconsistency checker was reporting errors for diagram arrangements not covered by the relationship
- U36-7926: Elliptical lines needed special treatment on Roadmap style diagrams
- U50-7258: SA was placing instance of INSTANTIABLE on hidden chapter
- U36-7842: SA was attempting to de-assign a symbol from its diagram and then hide the symbol and its definition fails.
- U36-7791: Implementing multiple properties with ZOOMED keyword caused warning messages



Agenda

Our Vision What's New

- □ SA 11.4.11
- □ SA 11.4.10.2
- □ SA 11.4.10.1
- □ SA 11.4.10
- □ SA 11.4.9.2
- □ SA 11.4.9.1
- □ SA 11.4.9

Product Roadmap Company

Support

Your Feedback





Themed Enhancements

- Roadmapping: New Roadmap Marker Diagram
- Usability: Many Usability Enhancements
- Customization: Metamodel Enhancements
- Analysis: Explorer Diagram Enhancements
- □ Integration: OSLC Global Config Phase 2
- Integration: Auto-Import CSV
- □ Integration: VBA Enhancement
- Accessibility: SA XT Guest User Accounts
- Web: SA XT Reporting & Dashboards
- □ Performance: SA XT Performance Improvement
- □ Frameworks: ER Simple View

Full list of new features: https://www.teamblue.unicomsi.com/unicom-system-architect-11-4-9-wm-web.html



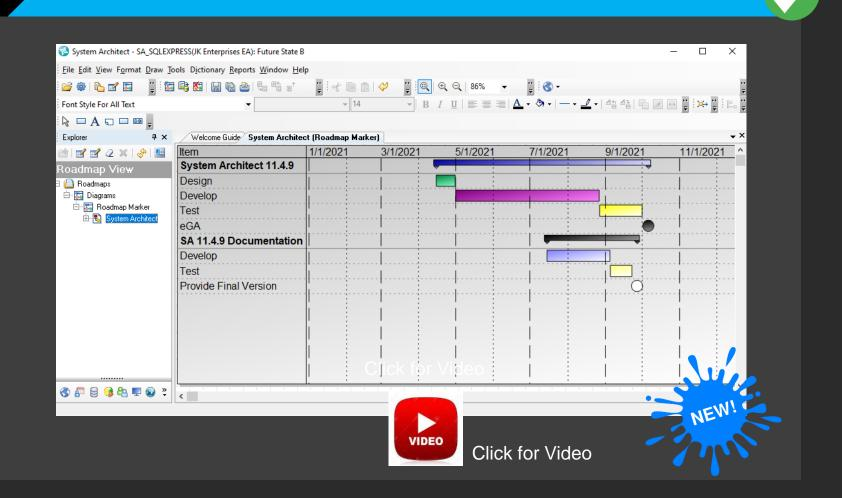


Architecture Frameworks: New Roadmap Marker Diagram

Headlines

Roadmapping

- Roadmap Any EA Artifact
 - Time Periods
 - Milestones
- Available in All Frameworks
 - TOGAF
 - DoDAF 2
 - ArchiMate
 - UAF
 - NAF
 - Custom





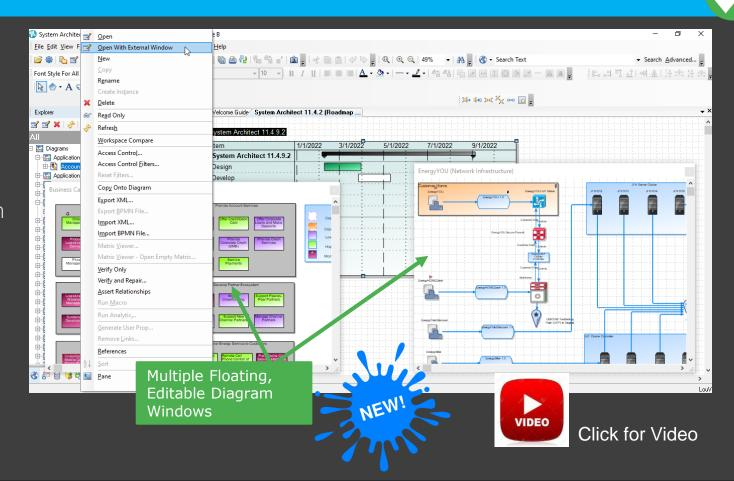
- Roadmapping: New Roadmap Marker Diagram
- Usability: Many Usability Enhancements
- Customization: Metamodel Enhancements
- Analysis: Explorer Diagram Enhancements
- □ Integration: OSLC Global Config Phase 2
- Integration: Auto-Import CSV
- □ Integration: VBA Enhancement
- Accessibility: SA XT Guest User Accounts
- Web: SA XT Reporting & Dashboards
- Performance: SA XT Performance Improvement
- Frameworks: ER Simple View





Usability: Diagrams Open to Moveable Windows

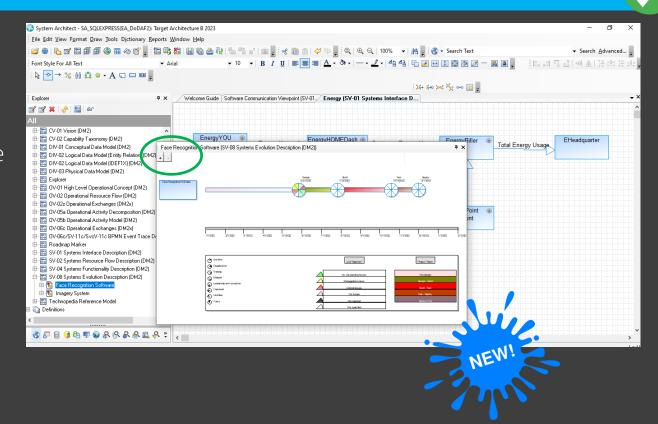
- Diagrams Can Open to Moveable Windows
 - Diagrams can now be opened in non-child windows so they can be positioned on other displays, using the option "Open in External".





Usability: Zoom/Scroll on Diagram Preview

- Usability Zoom & Scroll on Diagram Preview
 - Diagram Preview pane now includes buttons to zoom in and out, and scrollbars to navigate the contents of the Diagram Preview window.

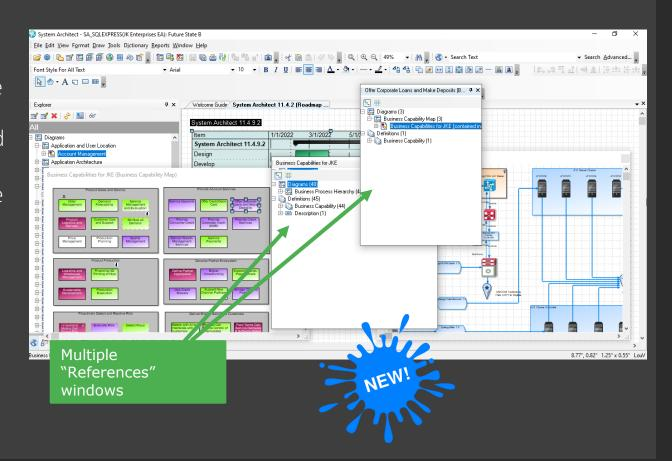




Usability: Multiple Reference Panes



- Usability Multiple Reference Panes
 - It is now possible to open multiple secondary Reference windows from the References pane opened from the Views Explorer.
 - Enables quicker exploration of the architecture by drilling down multiple paths.

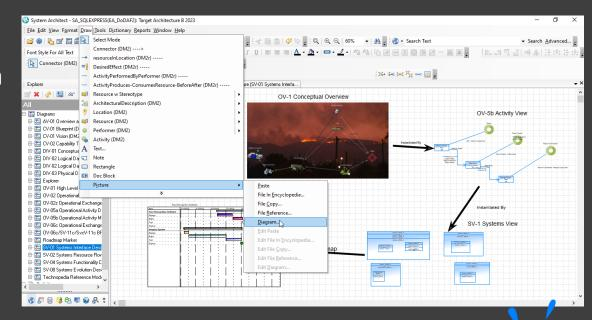




50,000-Foot View of Architecture: Live Diagram Views

Headlines

- Draw Live Diagram Views On a Diagram
 - You may draw a live SVG view of a diagram on a diagram – enabling you to get a live, 50,000-foot view of the architecture
 - If any diagram changes, the 50,000-foot view is automatically refreshed



Click for Video

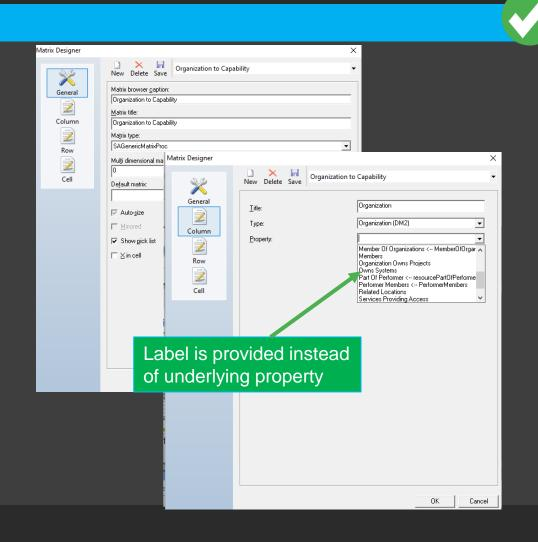






Usability: Matrix Designer Enhancements

- Matrix Designer Enhancements:
 - Label information has been added to property names in drop-lists in Matrix Designer to assist in finding the desired properties.
 - Property drop-lists are now populated on loading matrix details.
 - Matrix Designer no longer clears column or row property on changing definition type if the property exists in the selected type.
 - Property names are now shown alongside labels in the property pickers where they are different.





- Roadmapping: New Roadmap Marker Diagram
- Usability: Many Usability Enhancements
- Customization: Metamodel Enhancements
- Analysis: Explorer Diagram Enhancements
- □ Integration: OSLC Global Config Phase 2
- Integration: Auto-Import CSV
- □ Integration: VBA Enhancement
- Accessibility: SA XT Guest User Accounts
- Web: SA XT Reporting & Dashboards
- Performance: SA XT Performance Improvement
- Frameworks: ER Simple View





Customizable Metamodel Language



- Hover_Help
 - A new property keyword, HOVER_HELP, has been added to the grammar. When used, it presents a tooltip containing the help string provided when users cursor over a property field in the advanced edit dialog.
- Zoomed
 - A new property keyword, ZOOMED, has been added to the grammar. When used, it presents listof properties in a zoomed state upon opening an edit session.



- Roadmapping: New Roadmap Marker Diagram
- Usability: Many Usability Enhancements
- Customization: Metamodel Enhancements
- Analysis: Explorer Diagram Enhancements
- Integration: OSLC Global Config Phase 2
- Integration: Auto-Import CSV
- □ Integration: VBA Enhancement
- Accessibility: SA XT Guest User Accounts
- Web: SA XT Reporting & Dashboards
- □ Performance: SA XT Performance Improvement
- Frameworks: ER Simple View

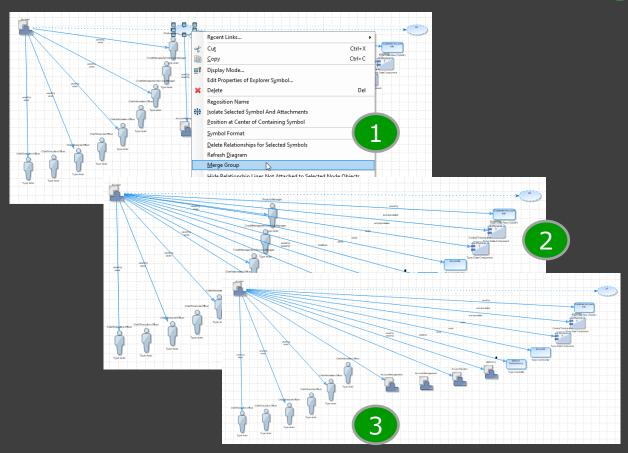




Analysis: Explorer Diagram Enhancements



- Explorer Diagram:
 - Group symbols can now be merged allowing them to be removed and the lines to the child symbols easily attached to the originating symbol.
 - Option added to remove the immediate relatives for a selected symbol in the Explorer Diagram.





- Roadmapping: New Roadmap Marker Diagram
- Usability: Many Usability Enhancements
- Customization: Metamodel Enhancements
- Analysis: Explorer Diagram Enhancements
- Integration: OSLC Global Config Phase 2
- Integration: Auto-Import CSV
- □ Integration: VBA Enhancement
- Accessibility: SA XT Guest User Accounts
- Web: SA XT Reporting & Dashboards
- Performance: SA XT Performance Improvement
- Frameworks: ER Simple View





Integrations: OSLC Global Configurations, Phase 2

- Open Service Lifecycle Collaboration (OSLC)
 Global Configurations support, Phase 2
- SA now supports:
 - a) Creation of OSLC links within the context of a Global Configuration from System Architect (SA) instance 1 to SA instance 2,
 - b) Rich hovering of said links, and
 - c) Incoming SA 1 link detection by the SA 2 UI in the context of a Global Configuration.
 - The SA REST Configuration Wizard now enables you to specify Global Configuration user name and password.





- Roadmapping: New Roadmap Marker Diagram
- Usability: Many Usability Enhancements
- Customization: Metamodel Enhancements
- Analysis: Explorer Diagram Enhancements
- □ Integration: OSLC Global Config Phase 2
- Integration: Auto-Import CSV
- □ Integration: VBA Enhancement
- Accessibility: SA XT Guest User Accounts
- Web: SA XT Reporting & Dashboards
- Performance: SA XT Performance Improvement
- Frameworks: ER Simple View





Integrations: Auto-Import of CSV Files



- Auto Import of CSV Files:
 - Improved functionality enables automatic import of CSV files at encyclopedia open time, based on encyclopedia settings where you specify mode, location, and collision options.



- Roadmapping: New Roadmap Marker Diagram
- Usability: Many Usability Enhancements
- Customization: Metamodel Enhancements
- Analysis: Explorer Diagram Enhancements
- □ Integration: OSLC Global Config Phase 2
- Integration: Auto-Import CSV
- Integration: VBA Enhancement
- Accessibility: SA XT Guest User Accounts
- Web: SA XT Reporting & Dashboards
- Performance: SA XT Performance Improvement
- □ Frameworks: ER Simple View





Integrations: VBA API

Headlines



- Launching VBA Macros by Right-Mouse Clicking on a Symbol :
 - You may now right-mouse click on a symbol and choose Run Macro which will present you with a list of available symbol macros.
 - Clicking OK after macro selection will execute the macro for each symbol that was selected.

* NOTE: System Architect supports VBA 7.1, the latest version of the language



- Roadmapping: New Roadmap Marker Diagram
- Usability: Many Usability Enhancements
- Customization: Metamodel Enhancements
- Analysis: Explorer Diagram Enhancements
- □ Integration: OSLC Global Config Phase 2
- Integration: Auto-Import CSV
- Integration: VBA Enhancement
- Accessibility: SA XT Guest User Accounts
- Web: SA XT Reporting & Dashboards
- Performance: SA XT Performance Improvement
- Frameworks: ER Simple View






Web Client: SA XT Guest User Account



- SA XT Guest User Account:
 - A new configuration setting is available in SA XT for "Guest User" access.
 - Allows wider use of SA XT in large organizations without requiring the Admin to specify access and permissions for each user.
 - When enabled, "Guest Users" are restricted to Read-only access, and will still consume licenses.



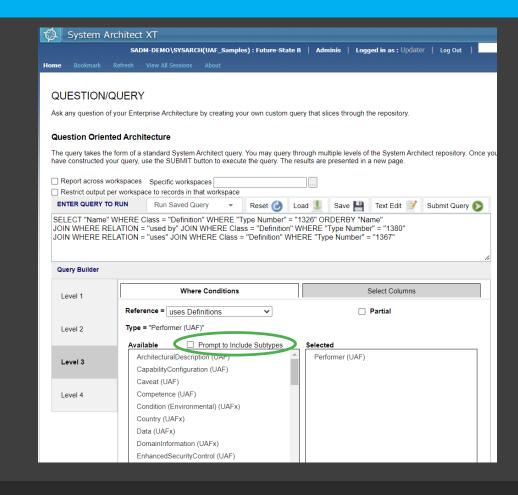
- Roadmapping: New Roadmap Marker Diagram
- Usability: Many Usability Enhancements
- Customization: Metamodel Enhancements
- Analysis: Explorer Diagram Enhancements
- □ Integration: OSLC Global Config Phase 2
- Integration: Auto-Import CSV
- □ Integration: VBA Enhancement
- Accessibility: SA XT Guest User Accounts
- Web: SA XT Reporting & Dashboards
- □ Performance: SA XT Performance Improvement
- □ Frameworks: ER Simple View





Web Client: SA XT Reporting Enhancements

- SA XT Reporting GUI, Include Subtypes:
 - SA XT Query Builder now has an option in the Where dialog for Definitions to "Add Types and Subtypes" so that the report will include related subtypes of the definition.

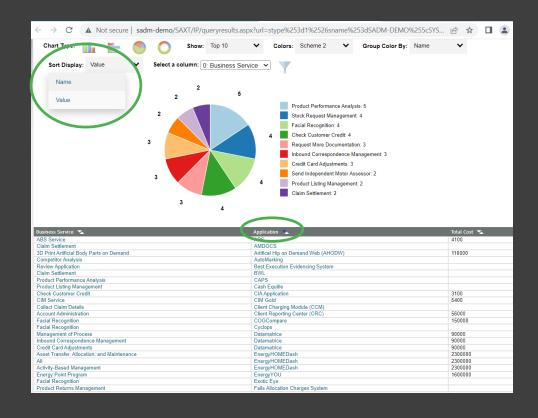




Web Client: Dashboard Charts Allow Sorting




- SA XT D3 Charting:
 - A new "Sort Display" option has been added to the menu bar for D3 dashboards that allows you to select Sort by Name (alphabetically) or by Value (which was previously the only option).





- Roadmapping: New Roadmap Marker Diagram
- Usability: Many Usability Enhancements
- Customization: Metamodel Enhancements
- Analysis: Explorer Diagram Enhancements
- □ Integration: OSLC Global Config Phase 2
- Integration: Auto-Import CSV
- □ Integration: VBA Enhancement
- Accessibility: SA XT Guest User Accounts
- Web: SA XT Reporting & Dashboards
- Performance: SA XT Performance Improvement
- Frameworks: ER Simple View





Web Client: SA XT Performance

- SA XT Web Drawing Performance:
 - Meta data needed to support diagrams is now cached in the database once collected so it does not take so long to open complicated diagram types in subsequent sessions.
 - In addition, progress information is now presented while loading, saving, and refreshing a diagram.





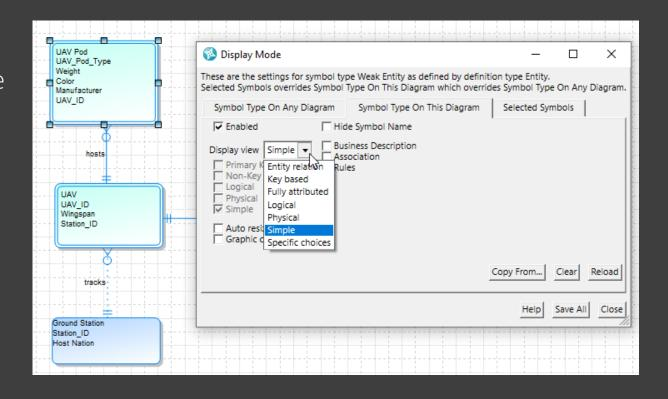
- Roadmapping: New Roadmap Marker Diagram
- Usability: Many Usability Enhancements
- Customization: Metamodel Enhancements
- Analysis: Explorer Diagram Enhancements
- □ Integration: OSLC Global Config Phase 2
- Integration: Auto-Import CSV
- □ Integration: VBA Enhancement
- Accessibility: SA XT Guest User Accounts
- Web: SA XT Reporting & Dashboards
- □ Performance: SA XT Performance Improvement
- □ Frameworks: ER Simple View





Frameworks: ER Diagram 'Simple View'

- Entity Relationship Diagram
 Simple View
 - A new "Simple" display mode is available to present Entity symbols with only attribute names, without bounding quotes or any other adornments.





Enacted Client Change Requests



- U94-4943: Undo in user defined BPMN-like process model caused strange lines to appear
- U55-1401: SA Hierarchy numbers' alignment in grid report output were not consistent
- U55-1274: CSV import of System Functions was not mirroring
- U54-1493: Brand new encyclopedia caused "Error Parsing Property Set Files" for particular Method set
- U55-1649: DATE picker was missing when using REQUIRED in USRPROPS
- U94-4667: Hierarchical numbers were copied with symbol to a non-hierarchy diagram
- U94-4689: Text Alignment caused presentation problem on a diagram
- U55-1930: Alignment features were disabled in UML State diagram



Agenda

Our Vision

What's New

Product Roadmap

Company

Support

Your Feedback





Delivery schedules

	January 2024	April 2024	September 2024	January 2025			
System Architect	V 11.4.11.1 Specifics to be determined. Continued Enhancements along major themes: - Usability - Latest Frameworks - Intelligent Importing - Repository Management - Performance	V 11.4.11.2 Specifics to be determined. Continued Enhancements along major themes: - Usability - Latest Frameworks - Intelligent Importing - Repository Management - Performance	V 11.4.12 Specifics TBD. Continued Enhancement along major themes: - Usability - Latest Frameworks - Intelligent Importing - Repository Management - Performance	V 11.4.12.1 Specifics to be determined. Continued Enhancements along major themes: - Usability - Latest Frameworks - Intelligent Importing - Repository Management - Performance			
	- Integrations - Metamodel Management - Pre-Built Solutions - Customer RFE's and CR's	 Integrations Metamodel Management Pre-Built Solutions Customer RFE's and CR's 	- Integrations - Metamodel Management - Pre-Built Solutions - Customer RFE's and CR's	- Integrations - Metamodel Management - Pre-Built Solutions - Customer RFE's and CR's			
SA XT	Continued Enhancements in: - Browser-based drawing - Personalized Dashboards - Reporting - Performance - Usability - Customer RFE's & CR's	Continued Enhancements in: - Browser-based drawing - Personalized Dashboards - Reporting - Performance - Usability - Customer RFE's & CR's	Continued Enhancements in: - Browser-based drawing - Personalized Dashboards - Reporting - Performance - Usability - Customer RFE's & CR's	Continued Enhancements in: - Browser-based drawing - Personalized Dashboards - Reporting - Performance - Usability - Customer RFE's & CR's			
SA Publisher	Continued Enhancements	Continued Enhancements	Continued Enhancements	Continued Enhancements			

For Roadmap specifics – please contact UNICOM Sales at architect.sales@unicomsystems.com to schedule meeting with Product Management



Agenda

Our Vision

What's New

- □ SA 11.4.11
- □ SA 11.4.10.2
- □ SA 11.4.10.1
- □ SA 11.4.10
- □ SA 11.4.9.2
- □ SA 11.4.9.1
- □ SA 11.4.9

Product Roadmap

Company

Support

Your Feedback





UNICOM Global - Who are we?

UNICOM Global's core business is centered around a growing number of divisions committed to delivering IT services, software and solutions for Fortune 500 and Global 2000 customers, and federal, state, local and education organizations worldwide.

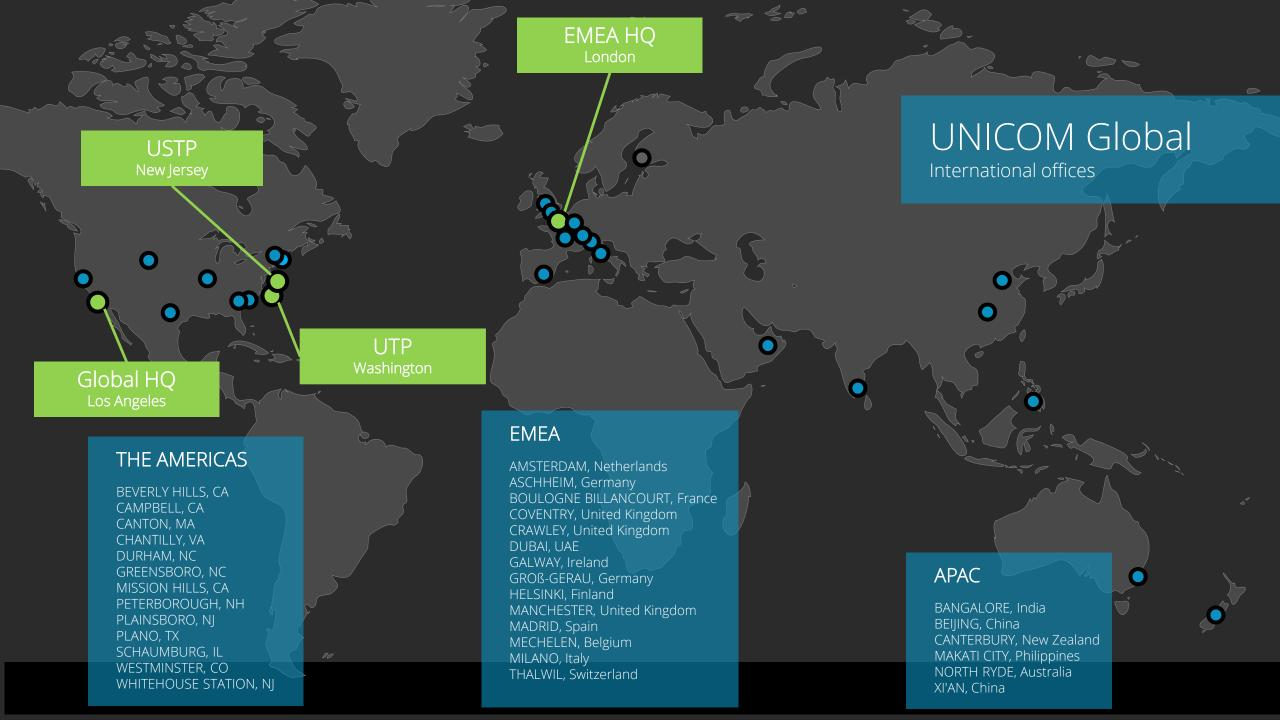
With over 30 years of experience in the design, development and support for mission-critical software across platforms, UNICOM remains one of the largest and most successful private software companies in the world.

Acquired brands continue to operate reflecting the value in the name and customer relationships from each division.

UNICOM offers its customers a range of powerful complementary solutions that can give your business a competitive edge.







UNICOM Global: Fast Growing

CORPORATE INFORMATION					
Founder	Corry Hong				
Year Founded	1981				
Employees	1,000+				
Headquarters	Los Angeles, CA				
Line of Business	Technology, IT Real Estate, M&A, Corporate Services & Financing				
Key Partners	IBM, Intel, Dell, Cisco, HP, Oracle, Microsoft, EMC, Netapp, VMware, SAP and Symantec				
Major Customers	Fortune 500 & Global 2000 SLED U.S. Federal				



UNICOM Global Corporate Structure



UNICOM Engineering – designs & builds purpose-built application platforms and appliances, & provides deployment services for software developers and OEMs. UNICOM Engineering is the former NASDAQ-listed Network Engines Inc, more commonly known as NEI Corporation.

US Robotics – its division that focuses on Artificial Intelligence (AI), Machine Learning, and Robotics. US Robotics has origins as a pioneer in internet networking capabilities.

<u>Firetide</u> – its division that designs and sells software & hardware focusing on Wireless Mesh network technology.

Memeo – its division that builds products for File Sharing, Big Data, and Data Warehousing.

UNICOM Systems – its software division focused on digital transformation products & services. This division includes a number of software products that UNICOM acquired from IBM: System Architect, Focal Point, PurifyPlus, SPSS Survey (now UNICOM Intelligence), solidDB, Cognos Finance (now UNICOM Finance), and the PowerHouse programming language.


Eden — its capital, mergers and acquisitions, financial services, and real estate division.

Macro 4 – manages international operations and builds software for enterprise information management, customer communication management (CCM), and mainframe modernization. Macro 4 also builds the Universal Gateway (uniGW) product, Former publicly listed company.

- SoftLanding Systems This division develops IBM i software and systems management products. UNICOM Global acquired SoftLanding Systems in 2006, which was one of the "Big Three" change management vendors on the IBM i platform
- iET Solutions— builds ITIL-Aligned IT Service Management (ITSM) and Software Asset Management (SAM) products.
- **DETEC** develops and markets software for intercorporate communication as well as for B2B and B2C communication.



Corry Hong



Founder, President & CEO

Developer. Architect. Started a one-person CICS systems software company in Los Angeles in 1981

Today, UNICOM Global consists of more than 40 corporate entities around the globe, and is one of the fastest growing IT companies

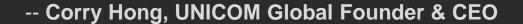
UNICOM Global's success is rooted in the global IT market that IBM pioneered. As an IBM Premier Partner, IBM Reseller, IBM Developer Partner, IBM PartnerWorld Wholesale Partner, IBM OEM Partner and ISV, UNICOM Global works closely with IBM to support and address enterprise customers' technology needs:


- Artificial Intelligence & Robotics
- Cloud Computing, Mobility & End User Computing
- Big Data Analytics and Big Data Storage
- IoT, Telecom & Unified Communications & Collaboration
- Security & Critical Infrastructure Modernization
- Trusted Manufacturing and Green Computing
- Energy and Water Conservation
- PartnerWorld and Entrepreneurship
- Technology Intern Partnership (TIP)



Corry Hong on Enterprise Architecture

- "Enterprise Architecture provides a framework to master structured and unstructured data collection, business process analysis, business intelligence and portfolio management solutions. This architectural component is a critical link .. and is a key focus for UNICOM."
- "UNICOM is uniquely positioned, with our extensive development resources, and knowledge of legacy mainframe and big data systems, to bring new capabilities and direction to the market."
- "UNICOM is very focused to invest in the EA space, bringing new functionality and capabilities to the market quickly."





Click to read



UNICOM Innovation Parks



UNICOM Technology Park (UTP -- Washington DC)



UNICOM Science & Technology Park (USTP – NYC area)



UNICOM Innovation Park (UIP -- Chicago)



UNICOM Technology Park (UTP)





- UNICOM Technology Park one of largest technology parks in Washington DC area
 - Acquired in December 2015
 - 672k square foot Class "A" Office Park on 52 Acres
 - 40,000 square foot Cloud Datacenter
 - 4 Conference Centers and 1 Stadium style Auditorium
- Regional Headquarters of UNICOM Government to service Federal, SLED and IT customers overlooking the NRO, FBI and the new CIA campus
- Innovation and Educational Center
 - EA Workshops, User Groups, Training



UNICOM Technology Park (UTP)

EA Workshops, User Groups, Training

- Face-to-Face User Groups held every year
- "the best architecture conversation in town" -- MITRE
- Regular instructor-led training schedule
- Regularly scheduled hands-on workshops

Marquis site in Washington DC Area for Technology Education & Training



System Architect User Group, Feb 21, 2017



UNICOM Science & Technology Park (USTP)

- Innovation center
- Servicing financial institutions, insurance, telecom, bio-tech, and pharmaceutical sectors
- Located in New Jersey pharmaceutical & insurance corridor, near NYC
- UNICOM Global digital business regional headquarters





UNICOM Innovation Park (UIP)

- Innovation center
- UNICOM Global mid-west hub, in Chicago
- Servicing the enterprise software, computing hardware, telecom, artificial intelligence & robotics, financial services, life sciences, advanced manufacturing and energy sectors
- US Robotics regional headquarters





UNICOM Pickfair Executive Meeting Center

Legendary Hollywood Estate

- Built by Douglas Fairbanks & Mary Pickford
- Hosted luminaries such as Charlie Chaplin, Einstein, FDR, Lindbergh, Edison, & many Hollywood Stars
- "White House of West Coast"
- Executive User Group for UNICOM Portfolio of Products held every 6 months
 - Sit under same tree that Chaplin, Einstein sat under; talk EA
- Events for CTO's, CIO's





Agenda

Our Vision What's New Product Roadmap Company

Support

Your Feedback





Technical Support: 24 x 7 Worldwide

To raise a support incident via Email:

- Send an email to <u>Architect.support@unicomsi.com</u>
- New incidents are raised automatically
- Existing incidents are updated automatically
 - Incident number must be on the subject line
- Supporting documentation attached to emails is added automatically

To raise a support incident via Technical Support Phone Lines:

- U.S. Toll Free +800-866-6224
- U.S./Asia Pacific +973-526-3888
- U.K/Europe +44 1293 872278
- All of the above numbers feature an Auto-Attendant to guide customers to the correct Tech Support Teams
- The Technical Support Phone Lines are in service 24 x 7

To raise a support incident via the UNICOM Customer Portal:

- The URL for the Customer Portal is https://support.unicomsi.com/
- Log in or register
- Select Support Incidents
 - Choose 'Raise Incident' for a new issue
 - Choose 'View Incidents' to see existing or closed incidents



Technical Support: Service Level Agreements (SLA's)

		RESPONSE TIME	RESOLUTION TIMES	
Priority	Description	Target Response Time	Target for Operational Resolution	Target for Permanent Resolution
1	Critical – Product or major product feature fails to function, production system down and business critical situation.	2 hours	4 hours	1 day
2	High – An intermittent problem that is not circumventable or a serious problem that is circumventable.	3 hours	2 days	5 days
3	Medium – An intermittent problem that is circumventable or a problem that does not have a major impact on the Product or the user's system.	5 hours	5 days	10 days
4	Low - A minor usability, presentation or cosmetic problem that does not affect the ability to use the product.	8 hours	None	None



Technical Support: Priority 1 Incidents

- When reporting a Priority 1 issue (critical situation Production system down):
 - Customers MUST call the Technical Support phone number
 - ❖ U.S. Technical Support Toll Free: +800-866-6224
 - ❖ U.S. Technical Support: +973-526-3888
 - U.K/Europe: +44 1293 872278
 - A customer resource must be assigned to work with the UNICOM Support Engineer until the customer is operational
 - All diagnostic information must be available for the UNICOM Support Engineer
 - Any additional UNICOM resources necessary will be assigned by UNICOM Tech Support Management
 - Once the customer is operational, the incident is downgraded and UNICOM will work with the customer to provide a permanent resolution



System Architect Sales & Support Contacts

License Requests / Renewals:

- Email to architect.sales@unicomsi.com
- Specify OS platform

Contract Request:

Email to architect.sales@unicomsi.com

Software Request:

- Raise a support incident via email: <u>architect.support@unicomsi.com</u>
- Specify OS platform
- Product delivered via FTP

Sales Phone Lines:

Sales: +818-838-0606 or +973-526-3900



Agenda

Our Vision
What's New
Product Roadmap
Company
Support

Your Feedback





Join Us At:

- Twitter.com/SystemArchitect
- Facebook.com/SystemArchitect
- LinkedIn User Group for System Architect

(http://www.linkedin.com/groups?gid=2266144)

-https://teamblue.unicomsi.com/products/system-architect/

QUESTIONS?

